



### ST 5030 UPPERCASE LETTER SET

APPLICATION INSTRUCTIONS

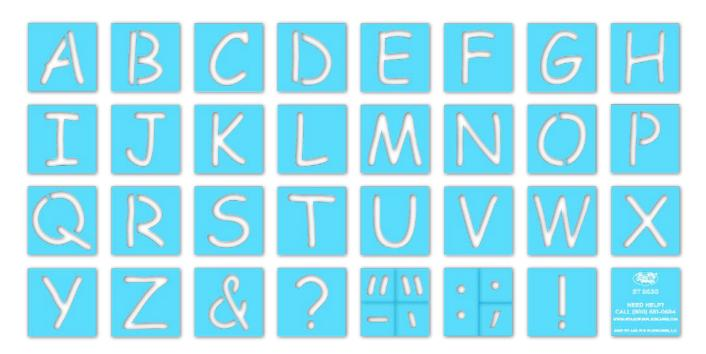
#### SIZE

Width from 2-10 inches & Height: 10 inches

### **PAINTERS & TIME**

1-2 painters for 1-2 hrs

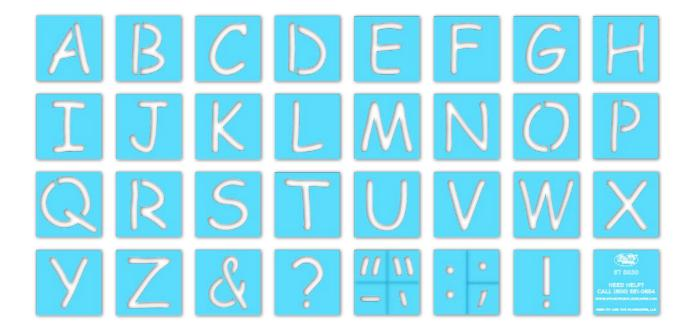
### **INCLUDED IN THE BOX: 1 Stencil Sheet (36 pieces)**



# BEFORE YOU START PAINTING: Please completely read the General Instructions & prepare your surfaces as recommended.

Paint each **STENCIL** piece how you would like. You can repeat stencils pieces to make your own pattern. Repeat 1-2 more times to achieve desired vividness, drying after each application. Then remove your **STENCIL** pieces. Fill in the gaps so your **STENCIL** is complete.


### Allow the paint to dry for a minimum of 24 hours before use.



## **CONGRATULATIONS!!!**

# YOU FINISHED PAINTING UPPERCASE LETTER SET YOU DID IT! GIVE YOURSELVES A PAT ON THE BACK!

Your finished Uppercase Letter Set should look similar to the image below.



Have any questions? We're here to help - call us at (800) 681-0684!

VISIT OUR WEBSITE AT WWW.FITANDFUNPLAYSCAPES.COM

THIS INFORMATION IS COPYRIGHT MATERIAL. ALL RIGHTS ARE RESERVED. © 2022 FIT AND FUN PLAYSCAPES, LLC.