



APPLICATION INSTRUCTIONS

FOR THE

INSPIRATIONAL WORDS: (SQUARE)

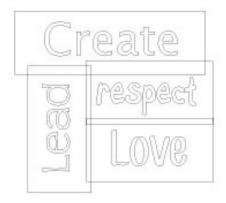
Product Number: 16-2W-053

SIZE: square layout approximately 5 feet wide x 5 feet high. Letters range from approximately 8.5

inches - 14 inches high.

ESTIMATED PAINT TIME: 1-2 people for $\frac{1}{2}$ -1 hour. **READ FIRST:** Completely read "General Instructions". Prepare surfaces as recommended before painting.

1. Place stencil strips as shown below. Paint and repeat 1-2 more times to achieve desired vividness, drying after each application. Remove the STENCILS.



2. Once paint is completely dry, align remaining stencil strips as shown below. Paint and repeat 1-2 more times to achieve desired vividness, drying after each application.





3. Remove STENCILS. The painted image should appear as shown below.



4. Allow all paint to dry for a minimum of 24 hours.



Create learn respect play UNITE Love Lead

APPLICATION INSTRUCTIONS FOR THE

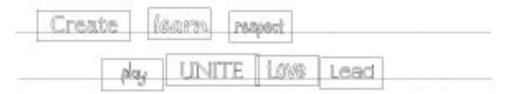
INSPIRATIONAL WORDS: (LINEAR)

Product Number: 16-2W-053

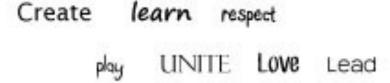
SIZE: as shown approximately 2.5 feet wide x 15 feet high. Letters range from approximately 8.5 inches – 14 inches high.

ESTIMATED PAINT TIME: 1-2 people for ½ -1 hour. **READ FIRST:** Completely read "General Instructions". Prepare surfaces as recommended before painting.

1. Preferably using a chalk line, align stencil pieces as shown below. Paint and repeat 1-2 more times to achieve desired vividness, drying after each application.



2. Remove STENCILS. The painted image should appear as shown below.



3. Allow all paint to dry for a minimum of 24 hours.

Any questions? We're here to help – call us at (800) 681-0684!



THIS INFORMATION IS COPYRIGHT MATERIAL. ALL RIGHTS ARE RESERVED. © 2017 FIT AND FUN PLAYSCAPES, LLC