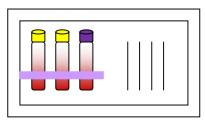
RUCDR Infinite Biologics Flow Sheet for Blood Sample Collection


- □ Complete and attach ID labels to the tubes making sure the label does not cover the barcode on the tube. **DO**NOT write the patient's name or any other personal identification information (e.g. SS#, DOB) on the tubes.
- □ Collect blood specimen in the 2 yellow and 1 purple top tubes. Fill the first yellow tube completely, then the purple tube, and finally the second yellow tube. Be sure to invert each tube gently 8 to 10 times to mix blood with additives and keep them at room temperature.
- ☐ On the RUCDR Collection Form fill in the following fields:
 - a. Subject Code the patient's unique ID number (the ID from the tubes)
 - b. Alternate ID if applicable
 - c. Inventory ID barcodes from each tube
 - d. Collection Date
 - e. Project NIMH Study
 - f. Site NIMH site number
 - g. Sex/Age
 - h. Family ID and Pedigree if applicable
 - i. Courier # tracking number for package
- □ Double check that the ID information on tube matches that on the RUCDR Collection Form.
- ☐ See below for packaging instructions
- □ Please notify Rutgers University Cell and DNA Repository that you are shipping the samples through STARLIMS: https://rucdrlims.rutgers.edu/starlims10.rucdrlims/start.lims
- □ Call Federal Express (1-800-GO-FEDEX) to schedule a pick-up. Be sure to give FedEx the zip code of the pickup address, not that of the destination. **Do not put mailer in a FedEx drop box.**

Fig.1 Tubes placed in styrofoam mailer, secured tape with lab tape.



Do not place tape across labels.

Fig. 2 – Place absorbent pad on top of secured tubes and close Styrofoam mailer. (top view)



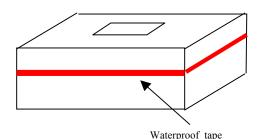


Fig. 3 – Styrofoam box

sealed with red, waterproof

Do not place tape across labels, as this can deface the ID #

Fig. 4 – Place sealed Styrofoam mailer in plastic bag, insert mailer into cardboard shipping box.

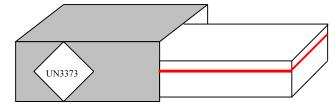
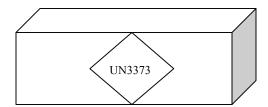


Fig. 5 – Place collection form inside cardboard shipping box, outside the plastic bag.



Close cardboard shipping box and affix prepaid shippers label.