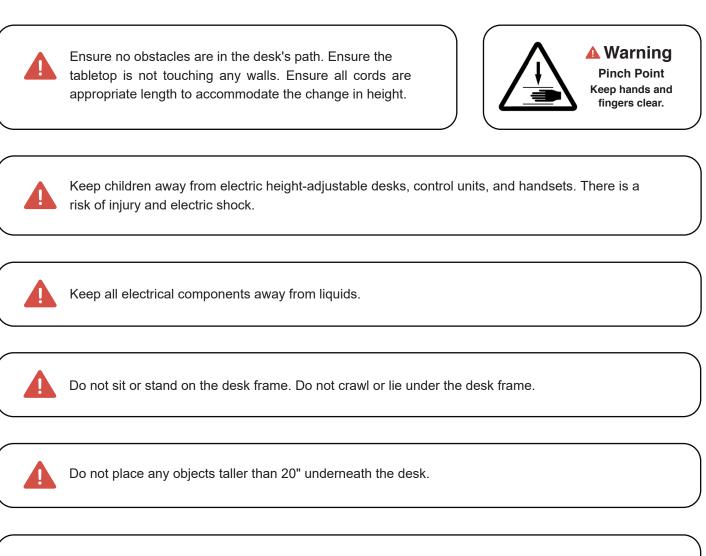




## **Contents**

Caution	1
Specifications	2
Dimensional Drawing	3
Components/Setup	4
Operation	5

Model: FLT-03-2-1 User Guide





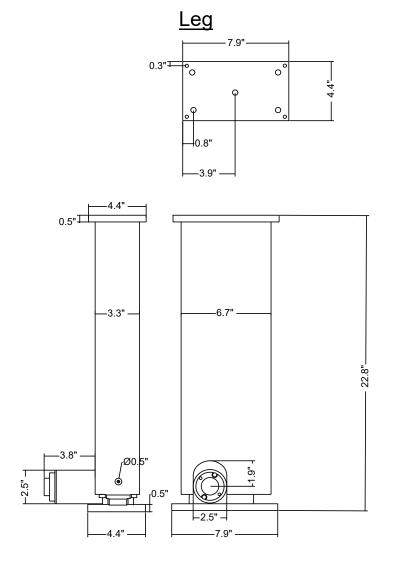


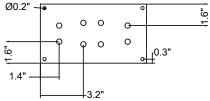
During the Reset Procedure, the desk will retract 7mm below the lowest normal operating height, ensure no obstacles impede this motion of travel.

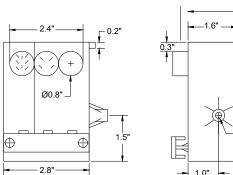
Input Voltage	120 VAC, 60 Hz
Output Voltage	24 VDC
Stroke	16"
Weight Capacity	440lbs
Speed	0.5"/sec
Height Range	22.8" - 37.9" (without tabletop)
Duty Cycle	10% Max. 2 mins on, 18 mins off
Material	Aluminum Alloy
IP Rating	IP43

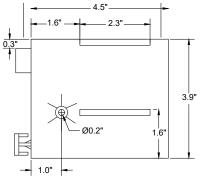
Feature	Description
Soft Start and Stop	The tablelift will accelerate to maximum speed and deccelerate to a stop to ensure smooth travel.

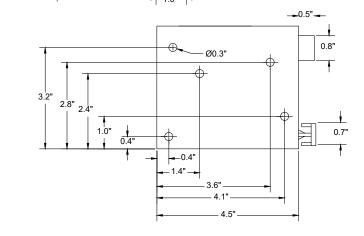
Control Box



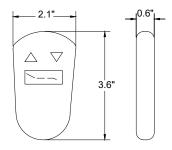








<u>Remote</u>



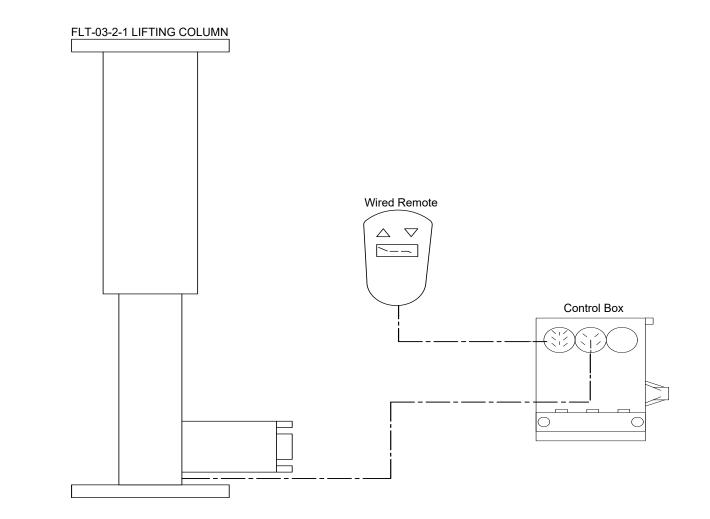
## 1 Lifting Column



## Control Box and Remote



Setup



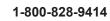
Once the table lift is installed, use the wired remote for full up and down motion control. The momentary buttons require the user to press and hold the button for both up and down control. Once the button is released, the FLT-03-2-1 will stop moving.







Progressivedesk.com





sales@progressivedesk.com