Flush Flat End Cap 2" OD

Flat end caps give bar foot rail a finished look and protect guests from unprotected tubing.






End caps slide easily

into the end of tubing.

Standard Finishes





Kegworks


Fits loosely by design. Secure with an adhesive.

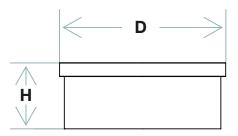


Custom finishing is available upon request.

Design. Meet Metal.

Dimensions






Installation

- 1. Secure bar rail tubing to bar face.
- 2. Insert end cap into the end of bar rail tubing.
- 3. End cap will fit loosely into the tubing. Use adhesive for a more secure, permanent fit.

Complete The System

Make sure to get all the necessary components to complete your bar rail system.



Care and maintenance varies by finish. Given the nature of the product, typical wear and tear may be noticed with your bar rail over time, such as scuffs, scratches, and dirt.

Visit **Kegworks.com/care-guide** to read our guide on how to properly prep, clean, and maintain all bar rail finishes.

