

## **Enabling a Paperless Environment**

## NetSuite Manufacturing Execution

NetSuite provides innovative, real-time, cloud-based solutions to get the most up-to-date information from production. Obtaining information from your production facilities, regardless of location, is vital to the short term execution of your business and your long term strategic planning. NetSuite offers both a traditional barcode scanner-based interface and an innovative and interactive tablet app. While the barcode scanner is designed for speed of data entry, the tablet device features a rich interface that provides unparalleled feedback about what's happening in the user's work center and/or machine.

## **Key Features**

- Easy-to-use but powerful functionality increases user satisfaction and increases data accuracy.
- Real-time updates from manufacturing enabling you to make educated decisions that affect your business operations.
- User configurable tablet application allows the user to optimize the system on the fly.
- Native application designed from the ground up as part of Advanced Manufacturing.
- Issue materials, enter production, record downtime and identify quality issues as they happen.



## **Tablet Application**

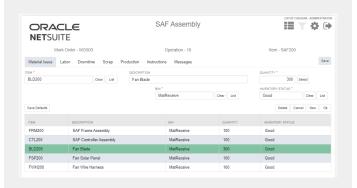
The tablet application can be deployed through the browser of any tablet and can accurately record exactly what is happening during each step of the manufacturing process. Additionally, depending on the mode the user selects, it can be used either by a production supervisor recording manufacturing across multiple cells and work centers/orders or by an individual in real-time mode.


The application provides an interactive work queue showing all of the current and future operations that are scheduled through the current work center. The easy-to-use layout is specifically designed to be used in harsh manufacturing environments and can be operated while wearing gloves, etc.

When a specific work order is selected, the user is quickly taken to the work order console where they can quickly issue materials, record labor performed, enter downtime, identify scrap with reason codes and record actual production. They have the choice of gathering and entering this information as it becomes available or in real-time.

By switching to real-time, the tablet is moving into a Start/Stop mode allowing the user to update the system as the manufacturing process happens for the most accurate and up-to-date information possible. The tablet also adjusts with the current operation and work order. When the user selects Start, they can see the started and actual current time identified in familiar calculator type interface to quickly and easily record how many have been


ORA NETSU			Work Queue						≣ ₹	<b>\$</b> (
ORK CENTER		START DATE		END DATE				QUICK SEARCH		
SAF Assembly	Clear	List	03/06/2019	Select	06/26/2020	Select				saf
T PLANNED START	T WORK ORDER	τ OP #	Y OP NAME	T NOTES	* T PRIORITY	<b>T</b> ITEM	T STD UNITSIHR	T ORDERED	T PRODUCED	STATU
01/23/2020	W0503	10	Assemble to Print	P7	00 - Rush Order	SAF200	4	100	100	
03/02/2020	W0509	10	Assemble to Print	S6	00 - Rush Order	SAF200	4	50	50	
02/20/2020	W0580	10	Assemble to Print	S6	01 - Priority Override	SAF200	4	1	0	
02/26/2020	W0504	10	Assemble to Print	S6	01 - Priority Override	SAF200	4	50	50	
03/16/2020	W0513	10	Assemble to Print	S6	01 - Priority Override	SAF200	4	50	50	
03/31/2020	W0519	10	Assemble to Print	S6	01 - Priority Override	SAF200	4	50	50	
04/13/2020	W0524	10	Assemble to Print	S6	01 - Priority Override	SAF200	4	50	50	
11/12/2019	W0539	10	Assemble to Print	P1	03 - Build For Stock	SAF200	4	50	50	
11/26/2019	W0541	10	Assemble to Print	P7	03 - Build For Stock	SAF200	4	50	50	
12/17/2019	W0546	10	Assemble to Print	P7	03 - Build For Stock	SAF200	4	50	50	
01/14/2020	W0569	10	Assemble to Print	P7	03 - Build For Stock	SAF200	4	10	10	
01/15/2020	W/0586	10	Assemble to	P7	03 - Build For	SAF200	4	1	0	





produced. When scrap is recorded, the user is prompted with the same input display but the main screen is also updated with information about the last scrap recorded.

Downtime is something that needs to be accurately recorded and dealt with to ensure optimal efficiency in the manufacturing process and so when this is recorded the entire tablet display changes to highlight the current problem.



IIIIA