

Bruce County

Economic Development

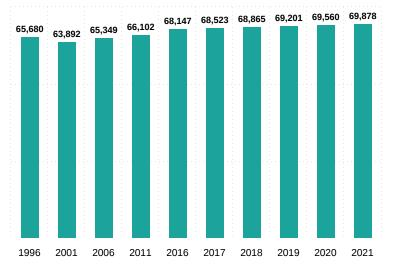
(226) 909-2460
∞ info@businesstobruce.com
thttps://www.brucecounty.on.ca

Our Story

Most communities promise live, work and play lifestyles. Bruce County does it with a little twist. We think our smiles per capita are bigger and more frequent around here. There's no way to prove that. But it seems to us that when the trip to work includes a gorgeous Great Lake drive-by, or you end your day cross-country skiing from work to your back porch, or your Saturday morning bike ride actually includes a real nature trail, well that just can't be a bad thing. The search for work-life balance gets a lot of air time all over Ontario. In Bruce County, the searching ends because balance is so easy to find. That's the twist. Living here makes both running a business or working here and playing here amazing. Now....

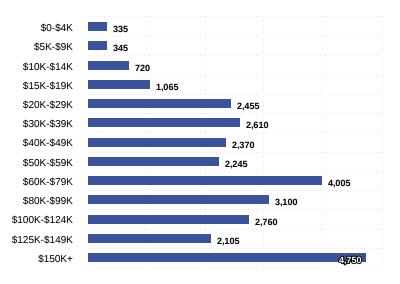


Population



Powered By Townfolio

Household Income



Powered By Townfolio

Key Metrics







Total Number of Visible Minorities 1,715



Household Income 71,193



Median





3,090







Ages 60-64

%of Male

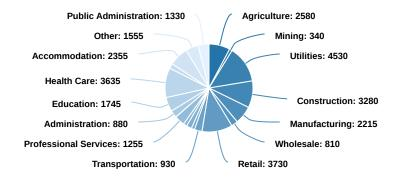
49.35

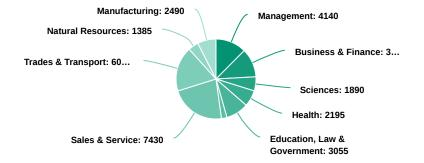
Population



Labour Force By Industry

Labour Force By Occupation





Powered By Townfolio



Key Metrics

Total Labour Force

Participation

Rate

61.8%







33,245



Rate 58.9%



Unemployment

Employment



Key Metrics







Largest industry

Sales & Service

by occupation



Small industry by labour force

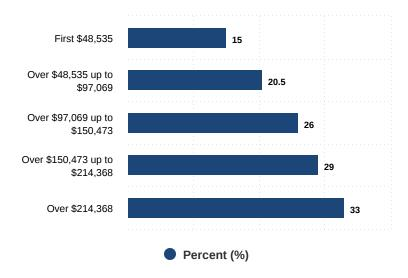
Management



Small industry by occupation

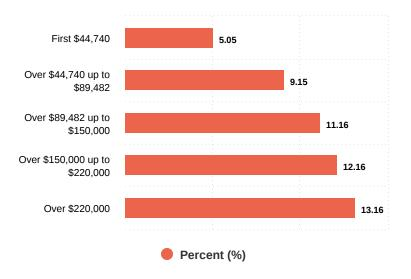
Art & Sports

Federal Personal Income Tax



Powered By Townfolio

Provincial Personal Income Tax



Powered By Townfolio

Key Metrics



Federal General Corporate Tax





Federal M&P **Corporate Tax**



15



Federal Small Business Corporate



Federal Investment





11.5

10

00000

Key Metrics

Provincial General Corporate Tax

Provincial M&P



Provincial Small Business Corporate



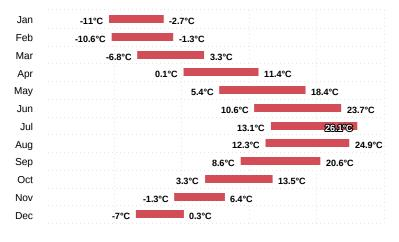
Provincial Investment **Corporate Tax**



Corporate Tax

3.2

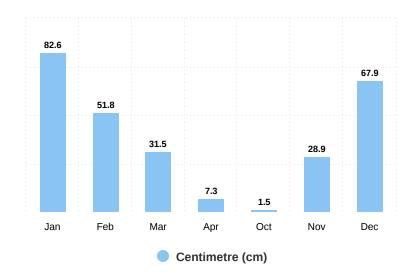
Average Temperature



Celsius (°C)

Powered By Townfolio

Average Snowfall



Powered By Townfolio

Key Metrics

820

jan







Average Yearly Rainfall(mm)



Highest Snowfall Month



....

....

Average Yearly Snowfall(cm)



Highest Rainfall



Month

Key Metrics



Highest Temperature (Celsius)



26



Most Unpredictable Month



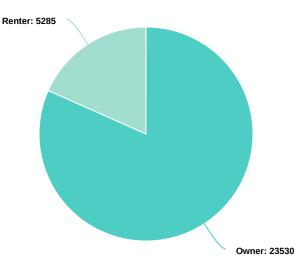
Lowest Temperature (Celsius)

-11

Most Stable Month



Home Ownership



Powered By Townfolio

Key Metrics



Renters 5,285



Dwelling Size **3 Bedrooms**

Most Popular

Number of



Number of Home Owners

23,530

Least Popular Dwelling Size

1 Bedroom or Less

Key Metrics

Average Rents



943

Construction Period

1,985

2016

315,055

Housing Prices

Vacancy Rates

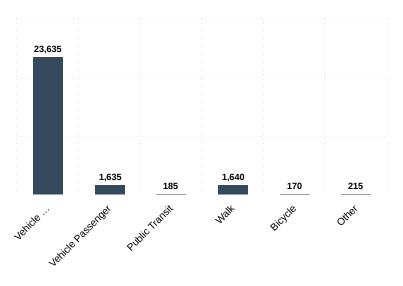




2016

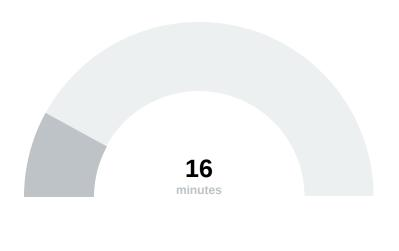


Modes of Transportation



Powered By Townfolio

Commute Times



Powered By Townfolio

Key Metrics



Most Used Transportation

Residents Who

Work Locally



N/A



Vehicle Driver



Busiest Time On Roads



Vehicle Drivers

86.01%

Key Metrics



Residents Driving Outside Region N/A



Public Transit(%)

0.00%

Residents Driving Outside Province



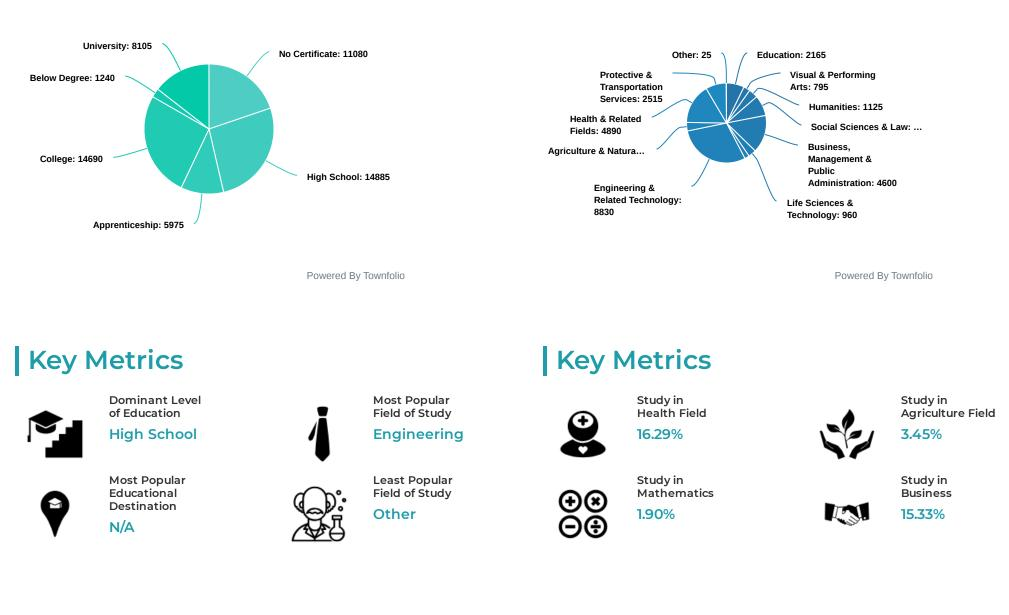
Residents Using Bicycle(%)





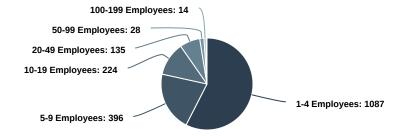
Education

Major Field of Study



Business Industries

Business Sizes



Powered By Townfolio

Key Metrics



Largest Industry by Business Count



Agriculture



Most Popular **Business Size**

1-4 Employees



by Business Count Agriculture

> Least Popular Business Size



Smallest Industry

Key Metrics

0

Manufacturing Businesses







0

Real Estate Businesses



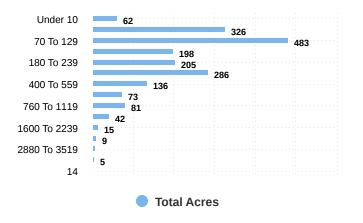
Mining & Oil Businesses



0

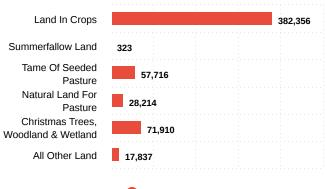
0

Farms



Powered By Townfolio

Land Use



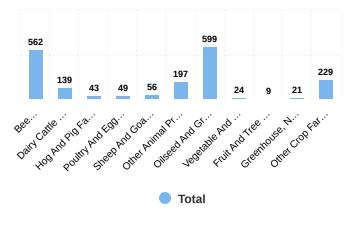
🕨 Total Area

Powered By Townfolio

Total Gross Farm Receipts



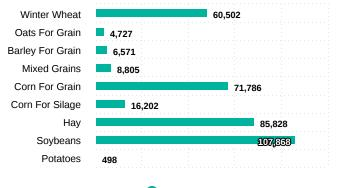
Farms by Industry



Powered By Townfolio

Powered By Townfolio

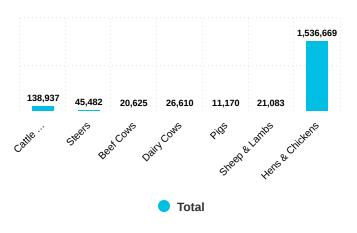
Major Field Crops



🕨 Total

Powered By Townfolio

Livestock & Poultry Inventories



Powered By Townfolio