

### **ADVANCED COOLING TECHNOLOGIES**

The Thermal Management Experts



## SEALED ENCLOSURE COOLING



ABOVE-AMBIENT AND SUB-AMBIENT COOLING

### TABLE OF CONTENTS



HEAT SINK COOLER (ACT-HSC) HEAT EXCHANGER

PAGES 3 - 5

Above-Ambient Heat Exchanger Economic Excellent Price vs. Performance Ratio



HEAT PIPE COOLER (ACT-HPC) HEAT EXCHANGER

PAGES 6 - 8

Above-Ambient Heat Exchanger Compact



THERMOELECTRIC COOLER (ACT-TEC) AIR CONDITIONER/HEATER

| PAGES 9 - 11

Sub-Ambient Cooling Solid State Air Conditioner Compact

## ACT-HSC HEAT SINK COOLER SERIES-

- Passive sealed enclosure coolers consisting of two high performance, aluminum finned heat sinks bonded to the opposite sides of a common mounting plate
- High performance/cost ratios due to the innovative use of advanced heat transfer and manufacturing technologies
- "Thin profile," i.e., only 3.70" intrusion into the enclosure
- Minimum number of penetrations by cover fasteners, mounting fasteners and external fan wires
- Dual axial ball bearing fans for years of maintenance free operation
- · Easy to install
- 1-Year Warranty (see ACT's Terms and Conditions)



Part Number	Thermal Conductance Watts/°C	Thermal Capacity Watts @ 20°C \( \Delta T \)	Weight (lbs.)	H (in")	W (in")	D* (in")
ACT-HSC-22	22.0	440	17.0	12.00	12.00	7.88
ACT-HSC-45	45.0	900	35.0	22.75	12.00	7.88
ACT-HSC-68	68.0	1,360	51.0	31.38	12.00	7.88

\*Extends 3.70" into the cabinet

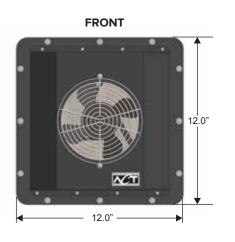
#### ACT-HSC SERIES FEATURES AND OPTIONS

Environment Indoor or Outdoor Use	
Electrical Configuration	115VAC, 230VAC, 12VDC, 24VDC and 48VDC  • AC units arrive with 6ft. long 3-pronged plug  • DC units arrive with bare 6 ft. long lead wires
UL Listing & UL Recognition	The 115VAC units received a UL listing mark. All other versions (230VAC, 12VDC, 24VDC, and 48VDC) are UL Rated/UL Recognized.
NEMA Options	12, 3R, 4 and 4X, UL50E Certified
Fans	UL Listed 6.0" dual ball bearing type axial fans (dry & wet locations)
Mounting Plate	Aircraft quality 6061 aluminum
HSC Housing	Powder coated aluminum, Optional: 316 stainless steel
Mounting Options	Top, side, front, or back
Operating Temperature	Range 14°F (-10°C) to 158°F (+70°C)
Expected Fan Life	>100,000 Hours at 77°F (+25°C)


## ACT-HSC DIMESIONS AND INSTALLATION

ACT-HSC-22


See 1-ACT.com/Enclosure-Cooling for SolidWorks & DFX files for mounting and drawing



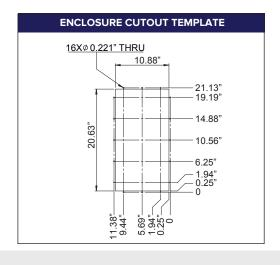




ACT-HSC-45



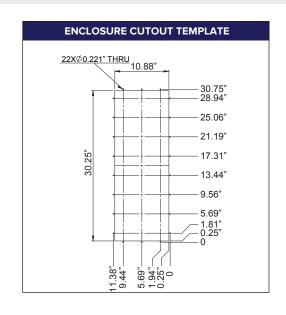




ACT-HSC-68







## ACT-HSC HEAT SINK COOLER SERIES

#### MAXIMUM CURRENT DRAW BY MODEL

	Model	ACT-HSC-22	ACT-HSC-45	ACT-HSC-68	
NEMA Rating	Voltage	Maximum Operation	Maximum Operation	Maximum Operation	
NEWIA Ratilig	voitage	Current (Amps)	Current (Amps)	Current (Amps)	
(4, 4X, 3R)	12VDC	3.60	7.20	10.80	
12	12VDC	3.90	7.80	11.70	
(4, 4X, 3R)	24VDC	1.64 3.28		4.92	
12	24VDC	1.66 3.32		4.98	
(4, 4X, 3R)	48VDC	0.88	1.76	2.64	
12	48VDC	0.92	1.84	2.76	
(4, 4X, 3R, 12)	115VAC	0.72	1.44	2.16	
(4, 4X, 3R, 12)	230VAC	0.38 0.76		1.14	

#### ACT-HSC HEAT SINK COOLER OPTIONS









Available for all ACT-HSC versions

## ACT-HPC HEAT SINK COOLER SERIES-

- Passive sealed enclosure coolers consisting of a heat pipe heat exchanger core with advanced fin features for enhanced heat transfer performance
- Optimized for high performance/volume ratios. Best performance when installed vertically through the top wall (roof) of the enclosure
- Performance may decrease slightly when installed horizontally through a side wall of the enclosure (Contact ACT for details)
- Smaller opening footprint on the enclosure wall than the HSC-series
- Dual axial ball bearing fans for years of maintenance free operation
- Easy to install
- 1-Year Warranty (See ACT's Terms and Conditions)



Part Number	Thermal Conductance Watts/°C	Thermal Capacity Watts @ 20°C \( \Delta T \)	Weight (lbs.)	H (in")	W (in")	D (in")	Insertion Depth (in")	Mounting Plate (in")
ACT-HPC-15	15.0	300	7.0	11.30	5.145	5.0	5.60	6.75 x 6.75
ACT-HPC-40	40.0	800	17.0	15.00	7.645	7.5	7.40	10.0 x 10.0
ACT-HPC-50	50.0	1,000	27.0	22.00	7.650	7.5	10.90	10.0 x 10.0
ACT-HPC-80	80.0	1,600	37.0	15.00	15.150	7.5	7.40	10.0 x 17.5

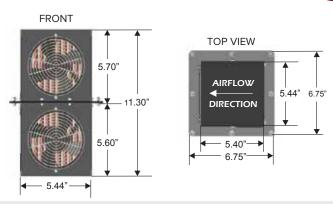
#### ACT-HPC SERIES FEATURES AND OPTIONS

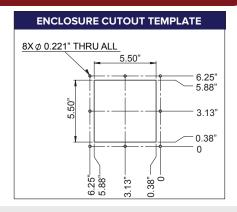
Environment	Indoor or Outdoor Use	
Electrical Configuration	115VAC, 230VAC, 12VDC, 24VDC and 48VDC  • AC units arrive with 6ft. long 3-pronged plug  • DC units arrive with bare 6 ft. long lead wires	
UL Listing & UL Recognition		
NEMA Options 12, 3R, 4 and 4X, UL50E Certified		
Fans UL Listed 4.0" and 6.0" dual ball bearing type axial fans (dry & wet locations		
Mounting Plate	304 stainless steel	
HPC Housing	Powder coated aluminum, Optional: 316 stainless steel	
Mounting Options Top (best performance); side, front or back (derated performance)		
Operating Temperature	Range 14°F (-10°C) to 150°F (+70°C)	
Expected Fan Life	>100,000 Hours at 77°F (+25°C)	

## ACT-HPC DIMESIONS AND INSTALLATION

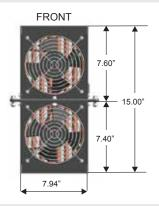
ACT-HPC-15

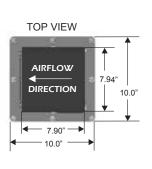
See 1-ACT.com/Enclosure-Cooling for SolidWorks & DFX files for mounting and drawing

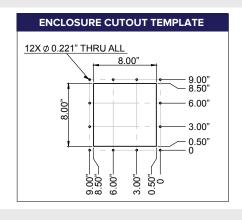




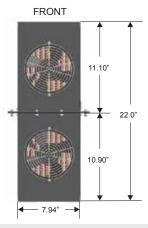
#### ACT-HPC-40

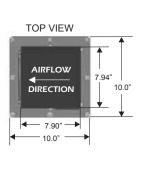


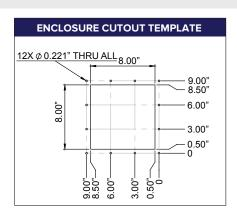




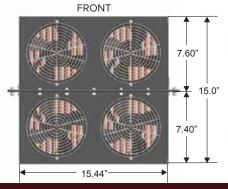
#### ACT-HPC-50

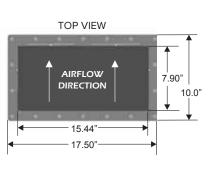


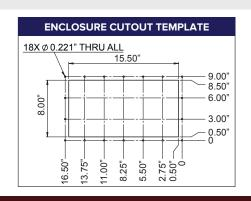




#### ACT-HPC-80







## ACT-HPC HEAT SINK COOLER SERIES ---

#### MAXIMUM CURRENT DRAW BY MODEL

	Model	ACT-HPC-15	ACT-HPC-40	ACT-HPC-50	ACT-HPC-80
		Maximum	Maximum	Maximum	Maximum
NEMA Rating	Voltage	Operation Current	Operation Current	Operation Current	Operation Current
		(Amps)	(Amps)	(Amps)	(Amps)
(4, 4X, 3R)	12VDC	1.80	3.60	3.60	7.20
12	12VDC	1.80	3.90	3.90	7.80
(4, 4X, 3R)	24VDC	0.92	1.64	1.64	3.28
12	24VDC	0.92	1.66	1.66	3.32
(4, 4X, 3R)	48VDC	0.52	0.88	0.88	1.76
12	48VDC	0.52	0.92	0.92	1.84
(4, 4X, 3R, 12)	115VAC	0.60	0.72	0.72	1.44
(4, 4X, 3R, 12)	230VAC	0.28	0.38	0.38	0.76

#### ACT-HPC HEAT SINK COOLER OPTIONS







Available for all ACT-HPC versions

## ACT-TEC THERMOELECTRIC COOLER SERIES

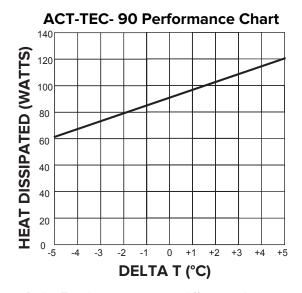
- Solid state Peltier cooling, no compressors or refrigerants
- Powder coated aluminum construction. 316 Stainless Steel NEMA 4x option
- Precise temperature control with built-in adjustable thermostat
- · Low vibration, long life dual ball bearing fans
- Operating voltages of 24VDC, 115VAC, and 230VAC
- Optional condensate drip pan
- · Optional heating mode
- 12 month warranty

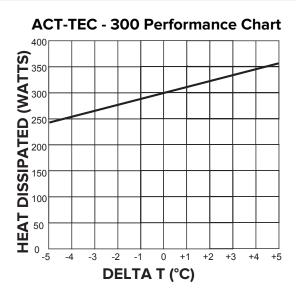


The ACT-TEC Thermoelectric Cooler series are compact solid state air conditioners. They cool the internal enclosure space with highly reliable Peltier cooling. The Peltier cooling cycle involves no moving parts, compressors, CFC refrigerants or circulating liquid. They feature a very long life as they are not vulnerable to refrigeration leaks. They exceeded the rugged industrial requirements of operating two four hours per day, seven days per week. In addition,

ACT has chosen the industry's most durable fans with over 100,000 hours of continuous operation. ACT-TEC units can be used in wash-down spray-down applications or mounted directly to outdoor cabinets to operate flawlessly year around. Standard stock units are available in under a week. Dual mode operation of cooling and heating are available, as well as corrosion resistant NEMA 4X, 316 stainless steel versions.

Part Number	Cooling Capacity Watts/BTU's At 0°C △T	Operating Voltage Ranges	NEMA Ratings	W (in")	D (in")	Insertion Depth (in")	Mounting Plate (in")
ACT-TEC-90	90/300	24VDC, 115VAC, 230VAC	12, 3R, 4, 4X	4.88	7.0	3.10	13.0 x 6.0
ACT-TEC-300	300/1,000	24VDC, 115VAC, 230VAC	12, 3R, 4, 4X	12.50	8.0	3.25	20.0 x 13.75





Note: Delta T is the temperature difference between the inside enclosure temperature to the outside enclosure temperature

## ACT-TEC THERMOELECTRIC COOLER SERIES

#### ACT-TEC SERIES FEATURES AND OPTIONS

Operating Voltages 24VDC, 115VAC and 230VAC @ 50/60Hz	
Operating Temperature Range	-10°C to 50°C, higher/ranges available on request
NEMA Options NEMA 12, 3R, 4 and 4X applications	
Fans UL Listed 4.0" and 6.0" ball bearing type axial fans	
Mounting Plate	Aluminum 6061 powder coated
TEC Housing	Powder coated aluminum 6061, Optional: 316 stainless steel on 4X versions
Mounting Options	Side mounted standard, flush mounting optional
Weight	ACT-TEC-90 = 13 lbs. and ACT-TEC-300 = 50 lbs.

Note: ACT-TEC standard units are configured for cooling mode and are offered in three operating voltages of 24VDC, 115VAC, or 230VAC. An additional heating mode and other operating temperatures are voltages are available upon request.

# ENCLOSURE COOLING ONLINE SELECTION TOOL

1-ACT.COM/ENCLOSURE-COOLING/SELECTION-TOOLS

This program will assist the Enclosure Cooler design engineer in the proper selection of an enclosure cooler. The tool will select the best Enclosure Cooler proucts based on user inputs, allowing for easy online purchase.



# ENCLOSURE COOLING ONLINE ORDERING

1-ACT.COM/ENCLOSURE-COOLING/ORDER-ONLINE

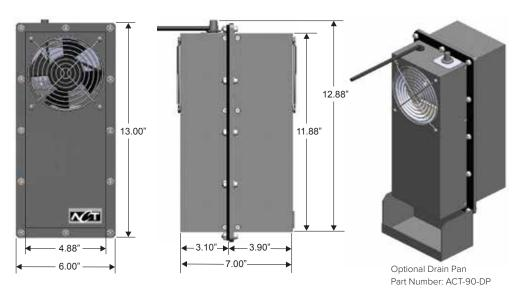
ACT offers online ordering for its line of Enclosure Cooling product. Choose your product and preferred options and conveniently pay online.

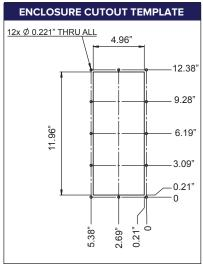


## ACT-TEC DIMENSIONS AND INSTALLATION

ACT-TEC-90

See 1-ACT.com/Enclosure-Cooling for SolidWorks & DFX files for mounting and drawing





#### ACT-TEC-300

