GRAPH FOR ALL MILLION DOLLAR CHALLENGE

PRESENTED BY TigerGraph

Enter the \$1 Million Dollar Challenge to Win

TigerGraph © 2022. ALL RIGHTS RESERVED. | TIGERGRAPH.COM | CONFIDENTIAL INFORMATION

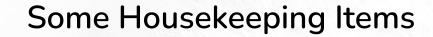


Today's Presenter



Navira Abbasi

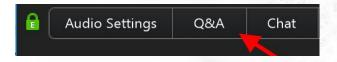
- Manager of Community Strategic Growth at TigerGraph
- Program Lead for Graph For All Million Dollar Challenge
- My specialty is in designing experiences for users and teams: Spearheaded launch of the first coding bootcamp podcast, helped grow online community from 0 to 5k, organized conferences, and more at Galvanize
 LinkedIn



 Although you are muted, you can ask questions <u>at any time</u> using the Q&A tab in the Zoom menu

GRAPH FOR ALL

- The webinar is being recorded and will be emailed you with the slides
- If you have any issues with Zoom please contact the organizer via chat



PLEASE SEND QUESTIONS VIA ZOOM Q&A



About TigerGraph

TigerGraph is a platform for advanced analytics and machine learning on connected data

- Our mission is to help our customers improve the world with deeper insights
- We're committed to making the graph technology available to everyone
- Customers use our platform for a wide variety of use cases including fighting fraud, improving healthcare, maximizing network uptimes, and much more

We're headquartered in California and have offices around the world











Challenge Overview

What

GRAPH FOR ALL MILLION DOLLAR CHALLENGE is a global search for innovative ways to harness the power of graph technology to *solve real problems*. Submissions will be evaluated across four judging categories:

- The Most Impactful Solution
- The Most Innovative Use Case of Graph
- The Most Ambitious and Complex Graph
- The Most Applicable Graph Solution

Why

We want to democratize graph and make graph accessible to all.

Contestants will...

- + Uncover Insights To Real Problems
- + Have Chance To Win Big Prizes
- + Develop Graph Skills

Who

- Startups, Non Profits...
- Data Scientists and
 - Developers
- University Students

Where

- Global Virtual Challenge
- Hosted on Devpost

When

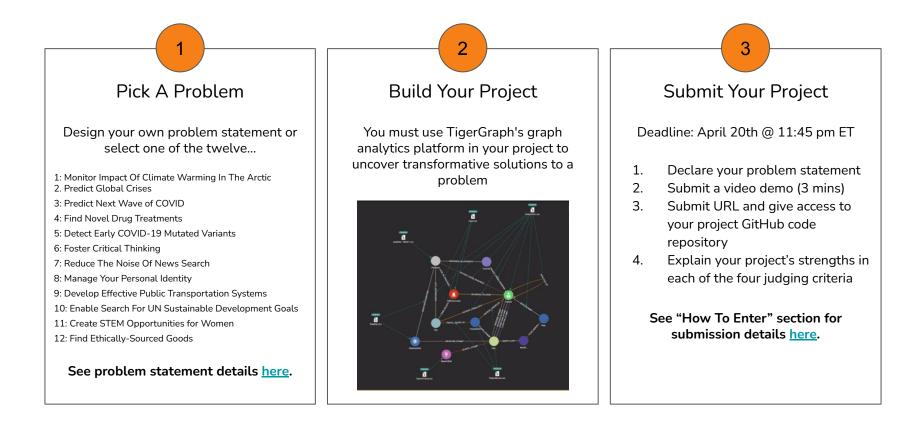
Submission Deadline 11:45 pm ET on April 20, 2022

Winners Announced Week of May 23, 2022

igerGraph © 2022. All rights reserved. | Tigergraph.com | Confidential Information |



What You Will Be Building

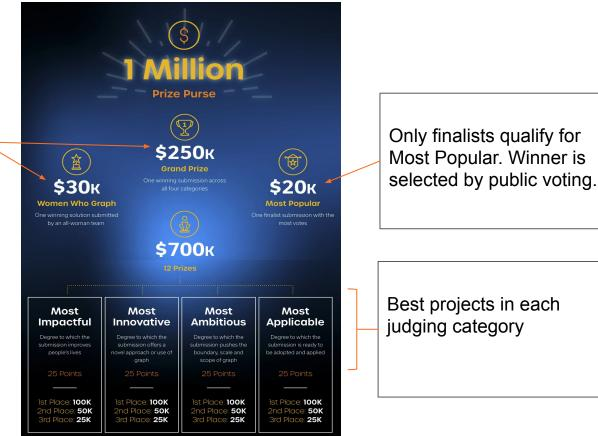




What You Could Win

Overall best project across all four judging categories

See Judges and Criteria section to learn how submissions are graded <u>here</u>





What Resources are Available

Ask Questions

Weekly Office Hours Every Tuesday @ 7 am PT Every Thursday @ 6 pm PT

TigerGraph Community Post questions on Forum <u>here</u>

> Email Devpost support@devpost.com

Email TigerGraph graphforall@tigergraph.com

24/7 Learning Resources

2

Devpost Resources <u>Quick Start Guide</u> <u>Certification</u> Resources to enhance your project and more <u>here</u>

Developer Portal Resources to learn TigerGraph Sample projects Additional resources from partners and more <u>here</u> Resources You Can Access After Registration

3

Free TigerGraph Cloud Account 50GB

Link to sign-up will be emailed after your register

Request Additional Free Cloud Credits Form <u>here</u>

> Request Problem Statement Consultation Form here

TigerGraph © 2022. ALL RIGHTS RESERVED. | TIGERGRAPH.COM | CONFIDENTIAL INFORMATION |



What Are Your Next Steps

Register on Devpost

Submission Deadline is April 20th, 2022 (11:45 pm ET)





Quick Links

- The Graph For All Million Dollar Challenge Website
- <u>Registration Website (Devpost)</u>
- Press Release
- <u>TigerGraph.com</u>

Links From Resources Slide:

- Access our Developer Community: <u>https://discord.com/invite/4xT7eHytnG</u>
- Post questions on our Community Forum: <u>https://dev.tigergraph.com/forum/c/million-dollar-challenge/29</u>
- Get started with our Quick Start Guide: <u>https://www.youtube.com/playlist?list=PLq4l3NnrSRp6VqoDA5BV95XVEHp30Eexx</u>
- Get TigerGraph Certification: <u>https://tigergraphuniversity.lessonly.com/lesson/1005737-welcome-to-tigergraph-university</u>
- Check out resources on Devpost: https://graphforall.devpost.com/resources
- Use our Developer Portal (look for Graph For All library): <u>https://dev.tigergraph.com/library</u>
- Request Cloud Credits form: <u>https://bit.ly/3oDNpVr</u>
- Request Problem Statement Consultation form: <u>https://bit.ly/3LphnWL</u>

We invite you to join the Graph For All Million Dollar Challenge

Any questions?

You can reach me at navira.abbasi@tigergraph.com



About TigerGraph



Our product: the most scalable and performant graph analytics platform

- MPP natvie graph database with speed **40-300x faster** than competition
- First and the only vendor completed **36TB** LDBC (SNB-SF30K BI) benchmark
- Bring AI/ML to your data via In-database Machine Learning
- Supports HTAP (**OLTP + OLAP**) for real-time and batch workloads
- SQL-like query language (GSQL) and delightful dev experience (GraphStudie)
- Available on-premise & on leading cloud platforms (AWS, GCP, Azure)



Our customers: enterprises at all sizes, including Fortune 500 companies, in

financial services, healthcare, telecom, media, utilities and cybersecurity, ecommerce and retail ... (UnitedHealthGroup, Intuit, JPMC, Jaguar Land Rover ...)



- Our company: innovative and disruptive database technology company
 - Founded in 2012, HQ in Redwood City, California. **Total Funding: \$170M+**.

erGraph © 2022. ALL RIGHTS RESERVED. | TIGERGRAPH.COM | CONFIDENTIAL INFORMATION |