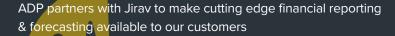


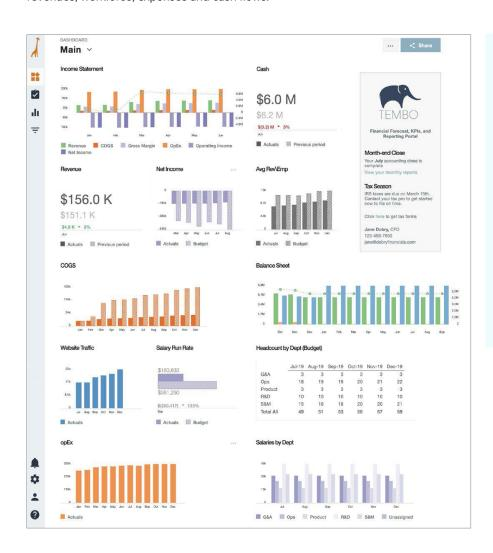
Smarter financials, faster insights





Dashboard

Connect to your financial and operational data to easily explore historical operations and accurately forecast your bookings, revenues, workforce, expenses and cash flows.





Cash

See historical and projected cash

Revenue

Visualize your revenue growth

Bookings

Track your sales progress against goals

Workforce

View your headcount and salary details

Operating expenses

See your operating expenses by department or category

Custom

Import any other custom data and visualize it here



Reports

Generate beautiful, interactive reports and send the right information to the right people straight from Jirav.



Executive Summary

Summary of your financial and nonfinancial data 3-Way Financial

Statements

Built-in income statement, balance sheet and cash flow reporting

Sales

Detailed sales bookings by product or revenue type automatically translated into billing and revenue recognition schedules

Workforce

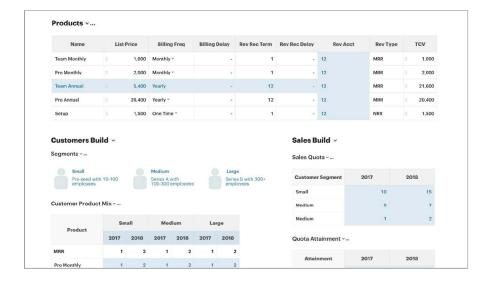
Headcount and salary data by department and role

Custom

Custom reports tailored to your business

Planning

Best practice templates enable you to create accurate budgets and forecasts across



Budgeting & Forecasting

Formulas and drivers to tie things together into the future

Goals

Top-down assumptions for high-level planning

Revenue Recognition

Project deferred revenue backlog into your forecast

Workforce

Full staff planning including driver-based hiring and reconcilliation

Contact us at:

Info@Jirav.com