



REGULATORY

Signage

Regulatory signage is the foundation for creating a safe environment.





Primarily ADA compliant, regulatory signage is focused on safety and liability concerns.

They display a clear, concise and prominent message and is used to help establish and reinforce rules, safety standards and privacy expectations.















DIRECTORY

Directory signage is the absolutely essential for every building and enables your visitors to easily locate and navigate to the correct location within your facility.



Do you need to make changes frequently to your directory signs?

We offer a wide variety of directory styles that can be quickly switched out as needed.

We can also customize to any shape and size you require.















INFORMATIONAL



Signage

The use of informational signage should help answer questions before they're asked and be universally understandable at a glance.





Informational signage pertains to the overall facilities and provide visitors with broad information such as maps, hours of operation, amenities, menus, and business policies that they need while navigating.

They are placed in areas with greater exposure such as lobbys and entrances.





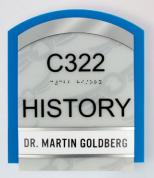








WINDOW + INSERT





Window and insert signage is a highly versatile signage option for practically any facility.



These signs are ideal for displaying both permanent information (room numbers or room names) and also adjustable information that may need to be updated occasionally (staff names, schedules, or other items).





















Typically these signs specify the name or number of a room or the entrance to a department or office.

They are generally placed adjacent to doorway entrances and most often ADA compliant.















DIRECTIONAL

Directional signage provides accurate and easy to understand directions to guide people to their destination as simply as possible.



♦ GIFT SHOP







Using directional signs help make your building easy to navigate with simple to read signage that inform, reinforce your brand and help improve traffic flow.













APPLIQUÉ SIGNS

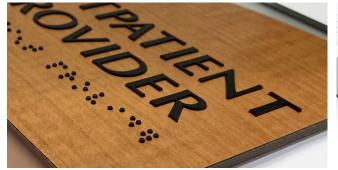
In this process, laser-cut tactile letters or pictogram elements, also known as "appliqué" are applied to the sign substrate with the corresponding insert braille beads.

FEATURES

- Traditional ADA Sign Solution.
- The versatility and flexibility in approved material choices make this method a popular choice.
- Great for office buildings and businesses.



SEE THE





ADA signage allows you to adhere to the Americans with Disabilities Act. ADA signs include letters and braille that are prominently raised from the signs surface.

3D PRINTED SIGNS

In this process, signs are produced by digitally printing multiple layers of ink to produce raised-texture letters and braille that are ADA compliant. Allows for intricate and unique designs that are fully customized!

FEATURES

- Economic alternative to photopolymer ADA signage fabrication.
- UV Ink resistant to scratches & fading.
- Tamper resistant.
- PMS color matching available.



OUR ADA PROCESSES.









EXPLORE SCHWAAB'S

Signage tection

Designed to take the hassle out of creating a sign, our signage collection makes it very easy to create a cohesive and distinctive signage system that enhances any décor and suits any budget.

Olympus SERIES





























✓ LOBBY✓ COFFEE SHOP➤ ELEVATORS^ RESTROOMS✓ POOL



MIX MATERIALS! Add texture & style with wood, metallics + more!

CHOOSE FROM A SIZE BELOW OR WE CAN CREATE A CUSTOM SIZE FOR YOU!

B 10" x 4"

C 11" x 6"

D 4" x 4"

6" x 6"

3 8" x 8"

VISIT THESE HELPFUL PAGES FOR YOUR DESIGN OPTIONS:

15 COPY STYLES

16 SYMBOLS

17 COLOR CHARTS

add standoffs

ierra SERIES

















O













FRAMES add a professional, finished look to your signage!

SCHWAAB'S signage collection



































BEAUTIFUL ACCENTS make your signage stand out!

CHOOSE FROM A SIZE BELOW OR WE CAN CREATE A CUSTOM SIZE FOR YOU!

B 10" x 4" C 11" x 6" D 4" x 4" E 6" x 6" F 8" x 8" A 6" x 9"

Kairier SERIES



Backer: Wedgewood





























MIX + MATCH colors and materials to compliment your space!

SCHWAAB'S signage collection

Avala SERIES



















G



ø









GET CREATIVE! We offer a variety of colors to fit your décor.

CHOOSE FROM A SIZE BELOW OR WE CAN CREATE A CUSTOM SIZE FOR YOU!

B 10" x 4" C 11" x 6" D 4" x 4" E 6" x 6" F 8" x 8" G 10" x 10" A 6" x 9"

hevial SERIES

















0



ø











UPGRADE this sign series with standoffs!

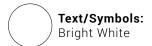
SCHWAAB'S signage collection

Alpine SERIES
































UPGRADE this sign series with standoffs!

CHOOSE FROM A SIZE BELOW OR WE CAN CREATE A CUSTOM SIZE FOR YOU!

B 10" x 4" C 11" x 6" D 4" x 4" E 6" x 6" F 8" x 8" G 10" x 10" A 6" x 9"

Cascade SERIES







0









- → ROOMS 101-150
 - ← FRONT DESK
 - → MEETING ROOMS















UPGRADE this sign series with standoffs!

SCHWAAB'S signage collection

Shasta SERIES

shown
















0













UPGRADE this sign series with standoffs!

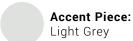
CHOOSE FROM A SIZE BELOW OR WE CAN CREATE A CUSTOM SIZE FOR YOU!

B 10" x 4" C 11" x 6" D 4" x 4" E 6" x 6" F 8" x 8" G 10" x 10" A 6" x 9"































UPGRADE this sign series with standoffs!

DO YOU PREFER TO CREATE YOUR OWN and SIGNAGE? ET'S START DESIGNING!

SIMPLY CREATE YOUR BASIC SIGN BY SELECTING YOUR SHAPE, BACKGROUND COLOR, LETTER COLOR & FONT. IT'S THAT EASY!



" Shape: Arch Copy Color: White











SLOPE



RECTANGULAR





CIRCLE







308B DR. WILLIAMS Pediatrician

SIGNATURE



WAVE

| Special FEATURES

Window signs with replaceable paper inserts allows you to change names with ease.

We offer custom plastic, reverse engraved, brass engraved, ADA, layered, accented, stand-off, framed, window, and changeable message options for signs.

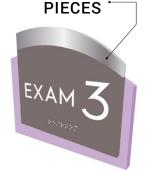
Want something unique? We customize! Speak with one of our consultants to help create the sign you're imagining today.

hoose YOUR OPTIONAL ENHANCEMENTS! 🝑









Add

ACCENT







NEED SOME IDEAS? START WITH ONE OF OUR (ayou TEMPLATES

BEGIN BY SELECTING FROM ONE OF THESE TEMPLATES, THEN EASILY **CUSTOMIZE BY ADDING YOUR INFORMATION TO MAKE IT ALL YOUR OWN!**

VISIT THESE HELPFUL PAGES FOR DESIGN OPTIONS:				
15 COPY STYLES	16 SYMBOLS	17 PATTERNS	18 coro	R CHARTS
RECTANGULAR ARCH DIAGONAL	PEAK SLOPE SLANT	SIGNATURE WAVE	CIRCLE OVAL	GALLERY BROADWAY
SINGLE BACKER				
SINGLE BACKER WITH PRINTED BACKGROUND				
	SINGLE BACKER WI	TH ACCENT PIECE		
SINGLE BACKER WITH STANDOFFS				
DOUBLE BACKER				
DOUBLE BACKER WITH PRINTED BACKGROUND				
DOUBLE BACKER WITH ACCENT PIECE				
DOUBLE BACKER WITH STANDOFFS				



OFFICE Signage

We offer a wide range of nameplate signage to help label workspaces throughout your office that will fit your needs and also your budget!











Rainier

Shasta

Cascade

Olympus

Cheviat

Available to coordinate with our signage series! Just choose your materials and colors.











Sierra

lves

Denali

Avala

Alpine







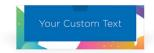



Or design your own! Here are some completely custom samples to inspire your creativity.





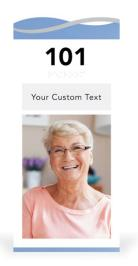






PHOTO

With assisted living facilities in mind, we designed our photo-insert signage to help with room identification & self-recognition to create a welcoming environment.











Rainier

Shasta

Cascade

Olympus

Cheviat

Select from one of our signage series styles or design your own! Each sign includes both a name insert slot and a photo insert slot to accommodate a standard 4" x 6" or a 5" x 7" image.











Sierra

Ives

Denali

Avala

Alpine

......P|800.935.9877 F|800.935.9866 www.SCHWAAB.com schwaab, inc 23

423

ROOM NUMBER

Signage

Allow your guests to easily identify the rooms of your building with our room number signs. Simply choose from one of our signage series designs or we can help you create your own!











Rainier

Shasta

Cascade

Olympus

Cheviat











Sierra

Ives

Denali

Avala

Alpine









Need some ideas? Get inspired with these custom room number signs! Call today and our team of experts can help you select the perfect design.









EVACUATION

Your evacuation path needs to be seen! Ensure safety in your facility and display maps for quick evacuation with our evacuation map insert signs!

Our evacuation map insert signs feature a non-glare window that easily accommodates a standard 8.5" x 11" insert.

Select from one of our signage series designs or we can work with you to create a custom design that suits your facility.





Shasta

Cascade







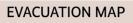


Rainier


Ives

Olympus

Cheviat











Sierra Denali Avala

Alpine

FRAMES, HOLDERS + MOUNTING



HOLDERS



WALL HOLDERS



DESK HOLDERS



SIGN BASES

SIGN FRAMES



PORTICO PLASTIC FRAMES



SIMPLY DESIGN PLASTIC FRAMES



SIMPLY ARCHITECT **PLASTIC FRAMES**



SIMPLY CURVES **FRAME WITH LENS**



STREAMLINE METAL FRAMES



CORRIDOR AND CEILING BRACKETS

CUSTOM FRAMES



ARCHITECT ALUMINUM FRAMES



PREMIER SERIES FRAMES



EURO SERIES FRAMES

MOUNTING



ALUMINUM STANDOFFS



ALUMINUM **SCREW CAPS**



SUSPENSION



CHROME SIGN CLAMPS FOR Z-CLIPS



HANGING BARS SIMPLY SIGN



GRIPPERS

OUR SIGNAGE EXPERTS CAN ASSIST YOU WITH SELECTING THE FRAME THAT BEST SUITS YOUR PROJECT AND BUDGET.

This list displays a sampling of ADA-compliant fonts for both tactile and visual characters that comply with the 2010 Standards for enhanced readability of tactile signage elements.

Looking for another ADA-compliant copy style? Call us to discuss other available options.

Arial ABCDEFGHIJKLMNOPQRSTUVWXYZ abcdefghijklmnopgrstuvwxyz 1234567890

Avant Garde ABCDEFGHIJKLMNOPQRSTUVWXYZ abcdefghijklmnopgrstuvwxyz 1234567890

Calibri **ABCDEFGHIJKLMNOPQRSTUVWXYZ** abcdefghijklmnopqrstuvwxyz 1234567890

Folio ABCDEFGHIJKLMNOPORSTUVWXYZ abcdefghijklmnopgrstuvwxyz 1234567890

Franklin Gothic Book **ABCDEFGHIJKLMNOPORSTUVWXYZ** abcdefghijklmnopqrstuvwxyz 1234567890

Frutiaer ABCDEFGHIJKLMNOPQRSTUVWXYZ abcdefghijklmnopgrstuvwxyz 1234567890

Futura **ABCDEFGHIJKLMNOPQRSTUVWXYZ** abcdefghijklmnopgrstuvwxyz 1234567890

Gill Sans **ABCDEFGHIJKLMNOPQRSTUVWXYZ** abcdefghijklmnopgrstuvwxyz 1234567890

Gotham **ABCDEFGHIJKLMNOPQRSTUVWXYZ** abcdefghijklmnopgrstuvwxyz 1234567890

Helvetica ABCDEFGHIJKLMNOPQRSTUVWXYZ abcdefghijklmnopqrstuvwxyz 1234567890

Hurme **ABCDEFGHIJKLMNOPQRSTUVWXYZ** abcdefqhijklmnopqrstuvwxyz 1234567890

Interstate **ABCDEFGHIJKLMNOPQRSTUVWXYZ** abcdefghijklmnopgrstuvwxyz 1234567890

Meta Book ABCDEFGHIJKLMNOPQRSTUVWXYZ abcdefghijklmnopgrstuvwxyz 1234567890

Metropolis ABCDEFGHIJKLMNOPQRSTUVWXYZ abcdefghijklmnopqrstuvwxyz 1234567890

Myriad **ABCDEFGHIJKLMNOPQRSTUVWXYZ** abcdefghijklmnopqrstuvwxyz 1234567890

Rotis ABCDEFGHIJKLMNOPQRSTUVWXYZ abcdefghijklmnopgrstuvwxyz 1234567890

Tahoma ABCDEFGHIJKLMNOPQRSTUVWXYZ abcdefghijklmnopgrstuvwxyz 1234567890

Trade Gothic ABCDEFGHIJKLMNOPQRSTUVWXYZ abcdefghijklmnopqrstuvwxyz 1234567890

U.S. 101 **ABCDEFGHIJKLMNOPQRSTUVWXYZ ABCDEFGHIJKLMNOPQRSTUVWXYZ** 1234567890

Verdana ABCDEFGHIJKLMNOPQRSTUVWXYZ abcdefghijklmnopgrstuvwxyz 1234567890

SYMBOL OPTIONS



FIND THE PERFECT PICTOGRAM **FOR YOUR SIGNAGE PROJECT!**

This guide displays a variety of common symbols.

If your project requires a symbol not shown, please contact your signage consultant.



UNISEX UNISEX

ACCESSIBLE

STYLE 1



WOMEN



WOMEN'S **ACCESSIBLE**



MEN



MEN'S **ACCESSIBLE**



ALL GENDER **RESTROOM**



FAMILY ACCESSIBLE



GENDER NEUTRAL



HANDICAP



ACCESSIBLE STYLE 1



STYLE 1



ACCESSIBLE STYLE 1



STYLE 2



ACCESSIBLE STYLE 2



STYLE 2



ACCESSIBLE STYLE 2



TOILET STAIRS



STAIRS/FIRE



ELEVATOR





ACCESSIBLE



FIRST AID



LACTATION ROOM







EYE WASH STATION



SHOWER



AED



DO NOT **ENTER**



NO **SMOKING**



NO E-CIGARETTES



SMOKING AREA



WEAPONS



OR DRINK



NO MOBILE **PHONES**



INFORMATION



STOP



TDD TELEPHONE



TELEPHONE VOLUME CONTROL



TELEPHONE



GENDER INCLUSIVE





VIDEO SURVEILLANCE



STORM SHELTER



SHELTER IN PLACE



RECYCLE



DRINKING FOUNTAIN



JANITORIAL

ELECTRICAL



FIRE

EXTINGUISHER

COAT **ROOM**



FOUND

EXTINGUISHER

VENDING



STYLE 1

ARROW STYLE 2



ARROW STYLE 3




ARROW STYLE 4



STYLE 5

Enhance the look of your signage by adding a digitally printed pattern. Choose from one of the many options below to add complement and style to your custom design.

Have your own pattern that you would like to use? Just give us a call to chat about it!



SCATTER

SKETCH LINE

MESH

HONEY

FOLIAGE

OPTIC



FIND JUST THE RIGHT COLOR!


CHOOSE FROM OUR MANY OPTIONS.


* Additional colors & substrates available. Call to see more!

ADA Alternative® | Substrate & Appliqué

This matte finished product complies with the federal regulations for tactile signage in the Americans with Disabilities Act (ADA), and comes in a variety of colors to match any project.









Metallics

Embodying the look of metal, this assortment of plastic substrates are perfect for front engraved signs, decorative layers and accent pieces.

1/32" 1/16"

(core color : black)

THICKNESS OPTIONS:

BRUSHED BRUSHED GOLD **BRUSHED ALUMINUM 354** 734 SILVER 334 BRUSHED BRUSHED DEEP BRONZE **EUROPEAN GOLD BRONZE 874** COPPER 894



GREAT IMPRESSIONS THAT LAST.

for all of your signage needs

- ADA
- IDENTIFICATION
- REGULATORY
- DIRECTIONAL

- DIRECTORY
- WINDOW + INSERT
- ► INFORMATIONAL

SCHWAAB, INC. 12855 West Lisbon Road Brookfield, WI 53005 Phone: 800.935.9877 Fax: 800.935.9866 signs@schwaab.com www.schwaab.com Follow us on social media



