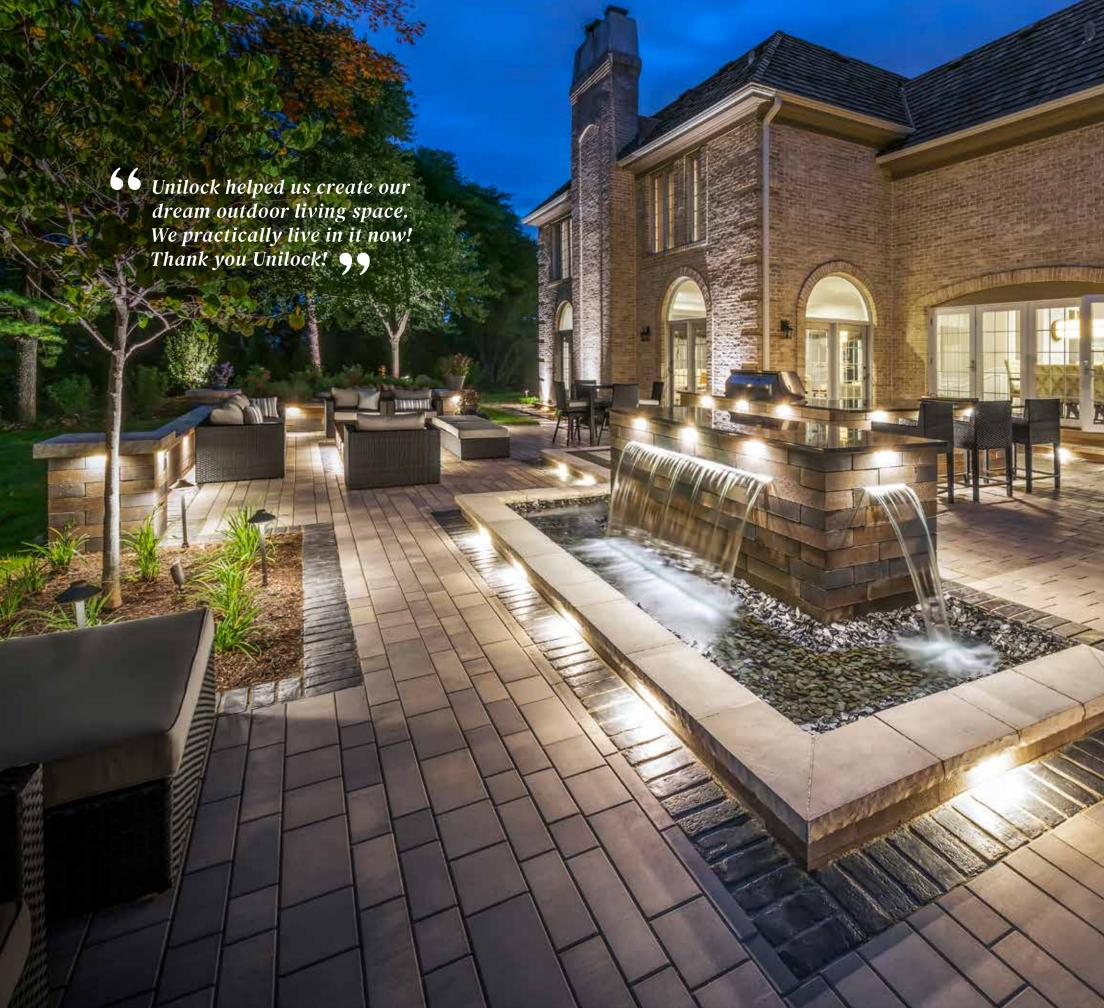


# Unilock. Original

**Trust The Best** 

When the time is right to create a truly exceptional outdoor space, from driveways and entrances, to backyard sanctuaries, and more, trust the original to make your dreams come true.



# What's inside

## 8 Dream

# If you can dream it, we can make it happen!

- 10 Outdoor Living
- 20 Pool Decks
- **26** Driveways
- 32 Entrances & Walkways
- 38 Urban spaces

## 42 Products

Unilock makes your landscape dreams come true with the highest quality products in the industry.

- **46** Pavers
- **102** Slabs
- 116 Retaining Walls & Vertical Features
- 136 Steps, Treads, Coping & Caps
- 142 Making Your Project Unique

# 152 Where Do I Begin?

Now that you've been inspired by our products and ideas, it's time to get down to the nitty gritty.

- 154 Learn about Unilock Products
- 159 Learn about the Process
- **162** Find a Contractor
- **164** Protect your Investment
- 166 Prestigious Public Spaces
- 168 Unilock Guarantee

# 10 Reasons to Choose Unilock

There's more to a successful project than what you see on the finished surface.

# STYLES YOU CAN'T GET ANYWHERE ELSE



From the sleek, contemporary look of Umbriano™ to the timeless feel of weathered European cobblestones and everything in between, Unilock® has something for everyone's landscape dreams.

#### 2 LINIL OCK IDEA CENTER



The Unilock Outdoor Idea Center is a real place where you can walk through inspiring displays of Unilock products in a full-scale outdoor setting. Let our friendly customer service staff show you our amazing products and help you create your dream plan.

We'll even provide you with free product samples.

#### We're here to help you every step of the way.



**Unilock Outdoor Idea Center** 287 Armstrong Avenue Georgetown, ON L7G 4X6

# 3 ADVANCED TECHNOLOGY



With products to suit every budget and a huge variety of material types, Unilock will make your landscape dreams come true!

- > EasyClean™ Stain Resistance
  Factory sealed to provide integral surface
  protection from stains
- > Reala™ Technology Cast from natural stone, brick and historic European cobblestones
- > Ultima™ Concrete Technology
  Up to 4x stronger than poured-in-place concrete
- > ColorFusion™ Technology

  Randomly dispersed color and granite particles

# GREENER CHOICES - WATER MANAGEMENT



We began selling permeable pavers more than 25 years ago and have more experience in this area than any other manufacturer. Permeable pavers are a popular choice to unlock useable space in municipalities where non-permeable lot coverage is restricted. They allow water to flow through extra wide joints to replenish the natural eco-system.

This icon indicates permeable products.

# 5 UNSURPASSED DURABILITY



There isn't a better paving product in the world. Unilock products set the standard for quality in the industry.

#### Every Unilock product is...

- > Durable
- Made with colorfast pigments
- > Slip resistant
- > Resistant to salt erosion
- > Designed to tolerate oil and gas spills
- Backed by our Transferable Lifetime Guarantee






# MORE EXPERIENCE THAN ANYONE ELSE



Founded in 1972, Unilock was the first to manufacture paving stones in North America. Over the past 48 years, we have perfected our manufacturing process and have developed technologies to create products that set the bar for innovation and creativity.

Our world-class production facilities are renowned for their safety and cleanliness and are staffed with the most experienced production people in the industry.

This, in combination with our ongoing investment in technologically advanced equipment, ensures we're able to provide the best in quality, consistency and design.



# 8 UNBEATABLE PRODUCT GUARANTEE



Unilock was the first to offer a transferable Lifetime Guarantee on our manufactured products. That's quite the commitment since we have almost 2 billion stones on the ground! You can sleep well at night knowing that Unilock is behind you 100%.

# 9 GUARANTEED TO DO THE JOB RIGHT



A product is only as good as the workmanship used to install it. Unilock Authorized Contractors are rigorously screened and hand-picked for their quality workmanship and exceptional business practices which enables us to guarantee their workmanship for a period of two years. When you choose a Unilock Authorized Contractor, you can be assured that you are getting the best in the business.

# 10 WE'RE HERE TO HELP



Unilock is a family owned company that cares about the success of your project. Contractors know that help from Unilock is only a phone call away and we're committed to providing the best customer experience in the industry.

# 6 TH

# THE GO-TO PRODUCT FOR PROFESSIONALS



There's good reason why the pros choose Unilock products. From architects and landscape architects to city engineers and commercial property owners, Unilock is preferred by professionals.

Many of the products featured in this catalog have been installed in large scale commercial projects in some of the most prestigious spaces in North America. If we're the choice of the pros, shouldn't you choose us, too?

Outdoor Living
Pool Decks
Driveways
Entrances & Walkways
Urban Spaces

# Dream

If you can dream it, we can make it happen!

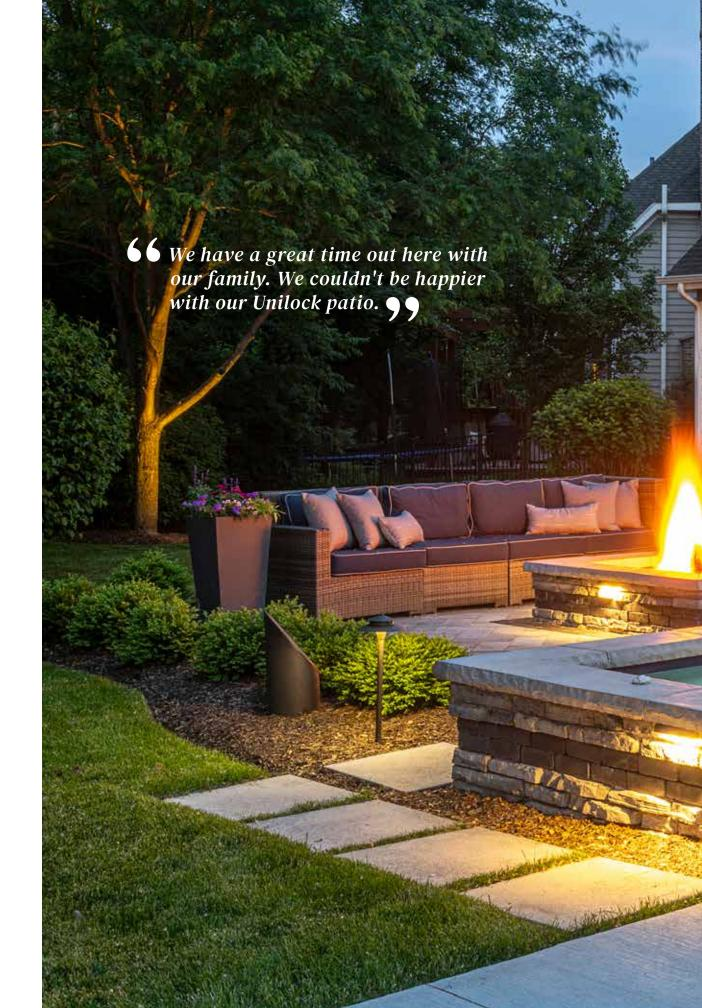
Whether you're dreaming of an intimate patio, a practical driveway or a luxurious outdoor living space, Unilock has everything you need to make your dream come true.



# Unlock the Possibilities!


# Outdoor Living

Imagine extending your living space outdoors. An elegant and beautiful backyard not only adds tremendous value to your home, it also adds wonderful opportunities for your family to enjoy time together.



Pavers: Umbriano™ (Winter Marvel) with Copthorne® (Basalt) accent Wall: Rivercrest® Wall (Coastal Slate) with Copthorne (Basalt) accent and Ledgestone™ (Grey) coping and pillar caps







With outdoor spaces designed for alfresco living, you'll gain a new appreciation for outdoor dining, relaxing, enjoying conversation in a peaceful environment and entertaining friends and family in style.

#### **LEFT PAGE**

**Pavers:** Beacon Hill" Flagstone (Almond Grove Fusion) with Copthorne\* (Basalt) and Brussels Block\* (Sandstone) accents

#### **TOP RIGHT**

Pavers: Umbriano™ (Summer Wheat) with Town Hall\* (Burnt Clay) accent and Natural Stone (Indian Coast) step

#### **BOTTOM RIGHT**

Pavers: Bristol Valley\* (Granite Fusion) with Copthorne\* (Basalt) and Brussels Block\* (Sandstone) accent Wall: Brussels Dimensional Stone\* (Sierra) with Copthorne (Basalt) accent and Ledgestone\* (Buff) coping



#### **EXPAND YOUR HOME**

A new outdoor living space can add functional square footage to your existing home by providing a new space to relax and entertain. Consider first how you would like to use the space, and then design it as an extension of your interior decorating style. Even a small space can appear bigger by using different paver colors, paver borders, elevation changes and seat walls to define distinct areas for cooking, eating and relaxing.



Pavers: Umbriano" (Winter Marvel) with Town Hall\* (Basalt) accent Wall: Rivercrest\* Wall (Coastal Slate) with Copthorne\* (Basalt) accent and Ledgestone" (Grey) coping and pillar caps



Pavers: Beacon Hill" Smooth (Almond Grove Fusion) with Town Hall" (Basalt) accent
Wall: U-Cara" Almond Grove Fusion (Pitched)



#### Did You Know?

Unilock offers a software program that creates 3D visuals of your design. The software is called Uvision\* 3D Landscape Creator and it's available to your contractor or designer.

#### **GET INSPIRED!**

Fire features are growing in popularity because they add visual interest and warmth that makes the space more enjoyable to use in cooler weather. Lighting installed in gardens, low walls, steps and pillars will also help draw people outside in the evening and adds visual appeal that you can enjoy from inside your home. Snow-covered pillars and walls can make beautiful accents to your property in the winter months.





#### TOP LEFT

Pavers: Beacon Hill" Smooth (Granite Fusion) with Town Hall" (Basalt) accent

Seat Wall: U-Cara® Granite Fusion (Pitched) with U-Cara Opal Blend (Smooth) accent and Universal Coping (Light Grey)

Firepit: U-Cara Opal Blend (Smooth) with Universal Coping (Light Grey)


#### **BOTTOM LEFT**

Pavers: Artline™ (Granite Fusion) with Mattoni™ (Dark Charcoal) accent
Wall: U-Cara Opal Blend (Smooth) with Universal

Coping (Light Grey)

#### RIGHT PAGE

Pavers: Umbriano" (Winter Marvel) with Umbriano (Midnight Sky) accent Wall: Rivercrest\* Wall (Coastal Slate) with Natural Stone (Black River) pillar caps and Ledgestone" (Grey) steps





#### **BEST IN SHOW**



"There are no amenities missed in this job. It was a real honor, for sure."

Sam Gembel
PRESIDENT OF ATLAS OUTDOOR

# Atlas Outdoor shows its strength in design and workmanship

2020 Best in Show Winner in the Unilock Awards of Excellence

This home was in the midst of construction when Sam Gembel, President of Atlas Outdoor, first met with the owners of this golf course-side property. During these early conversations he learned that the homeowners love to entertain, and that they didn't want any lawn to maintain in the approximately 5,500 sq. ft. backyard. This gave Atlas a very generous canvas to work with.





Using Uvision 3D Landscape Creator from Unilock, the team created a captivating outdoor design complete with a fly-through video. "We were able to include every feature you could think of – even the kitchen sink," Sam quipped.

"Getting to see the Uvision design gave us a better idea of how the space would lay out before the heavy machinery even showed up to start digging!" said the homeowner.

The stunning, multi-level design was constructed with Lineo verticals and Umbriano pavers. It contains numerous water elements, two fire features (a gas fire pit and a wood-burning fireplace) and a covered pavilion with a complete outdoor kitchen and bar, with smaller patios used to divide the large area into intimate "rooms." LED lights add ambience and help ensure safe footing after dark.


In order to complete the project, the Atlas team was on site nearly every day for approximately four months.

However, they did experience an unusual job hazard...stray golf balls from the "very active fairway" behind the home. "We heard 'fore!' several times a day," said Sam jokingly.

"When we were dreaming of our outdoor living space, we had two non-negotiables at the top of our list. We wanted it to be built to last, and we wanted to work with a local, reputable contractor. Unilock made it an easy choice with many products to choose from, and the Atlas Outdoor team brought it to life even better than we could have imagined!"

Mike & Kathy

**HOMEOWNERS** 



Pavers: Umbriano™ (French Grey) with Town Hall® (Basalt) accent

**Wall:** Fire Feature, Water Feature and Outdoor Kitchen built with Lineo Dimensional Stone\* (Granite Blend) and Lineo Dimensional Stone\* (Midnight Charcoal) accent


Steps & Coping: Natural Stone





### Pool Decks


The beauty of a built-in swimming pool is trumped by the excitement of having it right in your own backyard! Here your imagination can run wild, with the addition of complementary pavers, slabs, borders, and vertical features to enhance and distinguish.

Pavers: Bristol Valley\* (Granite Fusion) with Copthorne\* (Basalt) and Brussels Block\* (Sandstone) accents and Brussels Fullnose Coping (Sierra) Wall: Brussels Dimensional Stone\* (Sierra) with Brussels Fullnose (Sierra) pool coping and Brussels Fullnose (Sandstone) coping and step treads









#### **SIZE MATTERS**

When planning your pool deck, four feet is the minimum perimeter around the pool for basic access. However, if you intend to use the pool deck as a patio for entertaining or sunbathing, you'll need to increase this significantly. Be sure to keep in mind the size of your outdoor furniture; it's typically much bigger than indoor furniture!

#### LEFT PAGE

Paver: Beacon Hill™ Smooth Slab (Granite Fusion)

#### TOP RIGHT

Wall: U-Cara® Granite Fusion (Pitched) with U-Cara Midnight Sky (Umbriano) accent and Natural Stone (Greyfield) coping

#### **BOTTOM RIGHT**

Paver: Umbriano™ Slab (Midnight Sky)



Naturally, the deck surrounding a pool not only enhances its elegance, it's also important for safety reasons.

#### **SAFETY CONSIDERATIONS**

The paver you choose for your pool deck deserves special consideration because you'll be walking on it in your bare feet! Be sure to choose a color that won't absorb too much heat from the summer sun. A smoother surface is pleasing to walk on, but make sure it's sufficiently non-slip. Umbriano™ is our most popular choice for pool decks. For the coping around the edge of the pool, avoid products with abrasive edges. A contrasting coping color or inset border is also something to consider, as it helps define the pool edge.





#### LEFT

**Pavers:** Beacon Hill™ Flagstone (Tuscany) with Copthorne® (Basalt) accent

#### RIGHT


Paver: Umbriano™ (Winter Marvel)
Wall: Rivercrest® Wall (Coastal Slate)

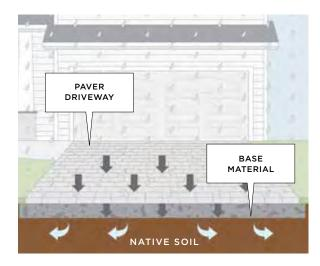


# **Driveways**

There's nothing like the welcome you'll feel when you pull up to your Unilock driveway. A stunning paver driveway is an investment that adds instant curb appeal and value to your home. Your Unilock driveway will be strong, durable and designed to withstand heavy use throughout the year while looking beautiful for years to come!








#### THINK GREEN 🍪

Permeable pavers allow rainwater to flow between the joints, through base materials and into the subsoil below. This reduces puddling on the driveway surface when it rains, and reduces ice build-up in winter. It also provides a dual "green" benefit; not only does it reduce the amount of water that flows into storm sewers but it also provides moisture to surrounding plant material.





#### TOP


Paver: Town Hall® (Basalt)


#### **BOTTOM**


**Paver:** Courtstone\* (Pebble Taupe and Dawn Mist) with Copthorne\* (3 Color Blend) accent

#### RIGHT PAGE

**Paver:** Tribeca Cobble™(Crystalline Basalt) with Tribeca Cobble (Peppered Granite) accent and Copthorne (3 Color Blend) insert







#### LEFT PAGE

**Pavers:** Richcliff\* (Dawn Mist) with Copthorne\* (3 Color Blend) accent and apron

#### **TOP RIGHT**

Pavers: Umbriano™ (Summer Wheat) with Courtstone® (Basalt) accent and driveway


#### **BOTTOM RIGHT**

**Pavers:** Artline™ (Granite Fusion) with Series™ (Black Granite) accent




# Entrances & Walkways

A great looking front entrance gives guests a warm welcome.
Attractive steps that are wide enough to easily navigate, low garden walls and planter boxes, and smartly placed lighting all contribute to a cozy feeling that smooths the transition from the street to your home.



**Pavers:** Umbriano™ (Summer Wheat) with Town Hall® (Burnt Clay) accent





Paver: Copthorne® (3 Color Blend) accent

#### Did You Know?

Unilock offers homeowners and contractors free samples so you can match our products to your home.

#### A PLACE TO SIT


Even a modest front yard can usually accommodate a small seating space. Picture yourself enjoying your morning coffee or watching the kids playing as you proudly admire your beautiful Unilock entry.


**Pavers:** Richcliff\* (Dawn Mist and Pebble Taupe) with Copthorne (3 Color Blend) accent )





**Pavers:** Beacon Hill™Smooth (Granite Fusion) with Copthorne (Basalt) accents **Steps:** Copthorne (Basalt) accent fascia with Ledgestone™ (Buff) step treads





### **COMPLEMENT YOUR HOME**

The exterior of your home should set the stage for the design, textures and colors you choose. Consider replicating, augmenting or complementing the architectural features of your home.

#### **LEFT PAGE**

**Pavers:** Richcliff\* (Dawn Mist and Pebble Taupe) with Courtstone\* (Basalt) accent

### **TOP RIGHT**

**Pavers:** Town Hall® (Heritage Red) with Ledgestone™ (Buff) step treads


### **BOTTOM RIGHT**


Pavers: Copthorne\* (3 Color Blend) with Brussels Block\* (Sandstone) paver rug accents Wall: Rivercrest\* Wall (Buff) with Ledgestone (Buff) coping and pillar caps



## Urban Spaces

You can use any of our products to create unique urban spaces that work beautifully in diminutive yards. Improve your curb appeal with a stunning front entrance with or without a driveway and extend your living area outdoors. Unilock is the perfect solution for economical, functional and beautiful outdoor spaces no matter the size!






### **TOP RIGHT**


Paver: Umbriano<sup>™</sup> (Summer Wheat)

### **BOTTOM RIGHT**

Pavers: Richcliff\* (Dawn Mist) with Copthorne (Basalt) accent Grill Island: Rivercrest\* Wall (Coastal Slate)







### **LOOK HERE!**

The right focal point will add visual interest that will make your modestly-sized space feel more grand.

### LEFT PAGE


Paver: Umbriano™ (French Grey)

### TOP RIGHT

Paver: Natural Stone (Stone Cliff Grey)
Firepit: Lineo™ Dimensional Stone (Granite Blend)
with Ledgestone™ Fullnose (Buff) coping

### **BOTTOM RIGHT**

Pavers: Beacon Hill" Smooth (Granite Fusion) with Mattoni" (Dark Charcoal) accent Grill Island: Lineo Dimensional Stone (Granite Blend) with Mattoni (Dark Charcoal) accent



Pavers
Slabs
Retaining Walls & Vertical Features
Steps, Treads, Coping & Caps
Making your Project Unique

# Products

Unilock makes your landscape dreams come true with the highest quality products in the industry.



## Unilock Product Categories

Unilock makes your landscape dreams come true with the highest quality pavers and walls in the industry. We offer five categories of products that are designed to offer you beauty, longevity and low maintenance.
Whatever Unilock product you choose, we stand behind it 100%.

### **CLASSIC**

Our budget-friendly, Unilock Classic pavers and walls are manufactured to exceed ASTM standards for quality and strength. Available in classic shapes and styles, these products utilize a traditional product mix of large and small aggregates that is consistent from top to bottom with color mixed throughout.



### ENDURACOLOR"

The refined surface of Unilock EnduraColor products is achieved with a two-step manufacturing process that combines a base of coarser aggregates for a stronger foundation with concentrated color and wear-resistant finer aggregates on top. This process protects the surface from the appearance of fading over time because the top layer prevents large, lighter color aggregates from ever showing through. Now, with U-Cara\*, walls are available with EnduraColor too!



### SELEGANCE \*\*

Deep, rich colors and a multitude of unique Reala™ textures combine to deliver the timeless beauty of Unilock Elegance. From the timeworn look of European cobblestones, to the classic luxury of riven natural stone slabs, our Elegance collection offers styles you can't get anywhere else. Thanks to Ultima™ Concrete, the look you purchase is the look that will last, with up to 4x the strength of poured-in-place concrete.



### Did You Know?

Unilock was the first company to bring EnduraColor technology to North America, more than 25 years ago.



### STONEMARK\*

The highly detailed surface texture of StoneMark products is created using Reala Technology. Combined with careful color blending, the result is surface texture and color variation resembling natural stone, but with the durability and precision of a manufactured paver or wall product.





### **PERMEABLE**

To reduce the amount of rainwater that flows off the surface of your new pavers and into storm sewers, consider a permeable paving system. Unilock permeable pavers have extra wide joint spaces and are installed on a special aggregate base so water flows through, replenishing the natural ecosystem.

# The Product is Roughly 20% of the Total Cost

**BUY THE BEST!** 

The major cost of your project is the prep work and installation – not the cost of the product (the ratio is approximately 20% product 80% installation). Don't compromise! Choose the product you love to get the maximum enjoyment from the investment you've made below the surface

### CONSTRUCTION CROSS SECTION

### **PROJECT COST**



**SUBSOIL** 





Excavation Gravel Base Labor





UNILOCK° COLLECTION OF

# **Pavers**

From traditional shapes and textures to the most advanced technology and unique styles, the choices available in our paver collection are unrivaled in the industry.

Richcliff\* (Dawn Mist) with Series\*\* (Black Granite) accent and Brussels Fullnose\*\* (Sandstone)



# S CLASSIC | WINDERMERE FLAGSTONE

### **CLASSIC**

# Windermere Flagstone

### **ADVANTAGES**

### **DRIVE FRIENDLY**

Can handle vehicular loads Ask about our base stabilization system







**GRANITE BLEND** 



**IRISH COAST** 



**SANDY BEACH** 





**SQUARE** 14½ x 14½ x 2¾" 360 x 360 x 70mm



**SMALL RECTANGLE** 7 1/8 x 141/16 x 23/4" 180 x 360 x 70mm



**SMALL RECTANGLE** 71/8 x 141/16 x 23/4" 180 x 360 x 70mm



# CLASSIC | WINDERMERE SMOOTH

### **CLASSIC**

# Windermere Smooth

### **ADVANTAGES**

### **DRIVE FRIENDLY**

Can handle vehicular loads Ask about our base stabilization system




**CLIFFSIDE GREY** 




**GRANITE FUSION** 



IRISH COAST



**SANDY BEACH** 



MIDNIGHT CHARCOAL NEW Small Rectangle Only





**SQUARE** 14½ × 14½ × 2¾" 360 × 360 × 70mm



**SMALL RECTANGLE** 7 ½x 14½6 x 2¾" 180 x 360 x 70mm



**SMALL RECTANGLE** 71/8 x 141/16 x 23/4" 180 x 360 x 70mm



## Brussels Block<sup>®</sup>

### **ADVANTAGES**

### **ANTIQUED FINISH**

Distressed, timeworn finish

#### **DRIVE FRIENDLY**

Can handle vehicular loads
Ask about our base stabilization system



**LIMESTONE** 



**MAHOGANY** 



**SANDSTONE** 



**SIERRA** 



MIDNIGHT CHARCOAL XL, STANDARD AND FULLNOSE ONLY



**XL STONE** 8½ x 13<sup>2</sup>/<sub>3</sub> x 2<sup>3</sup>/<sub>4</sub>" 208 x 348 x 70mm



**STANDARD STONE**  $6^4/_5 \times 8^1/_5 \times 2^3/_4$ "  $173 \times 208 \times 70$ mm



**HALF STONE** 4½ x 6½ x 2¾" 104 x 173 x 70mm



**FULLNOSE COPING** 5% x 114/5 x 23/4" 150 x 300 x 70mm

Limestone, Sandstone and Midnight Charcoal only

Sierra with Courtstone® (Basalt) accent



# Hollandstone<sup>™</sup> & Double Holland<sup>™</sup>

### **ADVANTAGES**

### **DRIVE FRIENDLY**

Can handle vehicular loads
Ask about our base stabilization system



**GRANITE** 



DARK CHARCOAL



NATURAL



SIERRA HOLLANDSTONE ONLY



**HOLLANDSTONE** 4 x 8 x 2<sup>3</sup>/<sub>8</sub>" 100 x 200 x 60mm



**DOUBLE HOLLAND** 8 x 8 x 2<sup>3</sup>/<sub>8</sub>" 200 x 200 x 60mm

Granite with Copthorne® (Basalt) accent





### **Eco-Priora**

### **ADVANTAGES**

### **PERMEABLE**

Can be installed to allow water to flow through

#### **DRIVE FRIENDLY**

Can handle vehicular loads. Ask about our base stabilization system.





**OPAL BLEND** 

STEEL GREY BLEND



5 x 10 x 31/8" 120 x 240 x 80mm

### **ENDURACOLOR**

### **Eco-Promenade**®

### **ADVANTAGES**

#### PERMEABLE

Can be installed to allow water to flow through

### **DRIVE FRIENDLY**

Can handle vehicular loads. Ask about our base stabilization system.





**OPAL BLEND** 



# Treo Smooth New

### **ADVANTAGES**

### **PERMEABLE**

Can be installed to allow water to flow through

### **DRIVE FRIENDLY**

Can handle vehicular loads Ask about our base stabilization system



**GRANITE BLEND** 



**LARGE RECTANGLE** 8% x 13% x 3%" 225 x 338 x 80mm



**SQUARE** 8% x 8% x 3%" 225 x 225 x 80mm



**SMALL RECTANGLE** 4½ x 8% x 3% " 112 x 225 x 80mm





# Beacon Hill Flagstone 60 mm

**ADVANTAGES** 

### PEDESTRIAN FRIENDLY

Not recommended for vehicular







**GRANITE FUSION** 



OAK BROWN FUSION



TUSCANY



**LARGE RECTANGLE**14 x 21 x 2<sup>3</sup>/<sub>8</sub>"
360 x 540 x 60mm



**SQUARE** 14 x 14 x 2<sup>3</sup>/<sub>8</sub>" 360 x 360 x 60mm



**SMALL RECTANGLE** 7 x 14 x 2<sup>3</sup>/<sub>8</sub>" 180 x 360 x 60mm



# Beacon Hill<sup>™</sup> Flagstone 80 mm

#### **ADVANTAGES**

### **DRIVE FRIENDLY**

Can handle vehicular loads
Ask about our base stabilization system







**GRANITE FUSION** 



**OAK BROWN FUSION** 



TUSCANY



**LARGE RECTANGLE** 14 x 21 x 31/8" 360 x 540 x 80mm



**SQUARE** 14 x 14 x 31/8" 360 x 360 x 80mm



**SMALL RECTANGLE** 7 x 14 x 31/8" 180 x 360 x 80mm

### **3 UNIT RANDOM BUNDLE**

**Pavers:** Granite Fusion with Beacon Hill Smooth (Opal Blend) and Copthorne\* (Basalt) border **Wall:** U-Cara\* Granite Fusion (Pitched) with Opal (Smooth) accent and Natural Stone steps






Refined surface and long-lasting color

# Beacon Hill Smooth 60 mm

#### **ADVANTAGES**

### PEDESTRIAN FRIENDLY

Not recommended for vehicular



**SLAB**21 x 28 x 2<sup>3</sup>/<sub>8</sub>"
540 x 710 x 60mm
(See page 106)



**LARGE RECTANGLE**  $14 \times 21 \times 2^{3}/8$ "  $360 \times 540 \times 60$ mm



**SQUARE** 14 x 14 x 2<sup>3</sup>/<sub>8</sub>" 360 x 360 x 60mm



**SMALL RECTANGLE**  $7 \times 14 \times 2^{3}/8$ "  $180 \times 360 \times 60$  mm



**ALMOND GROVE FUSION**Not available in Slab



**GRANITE FUSION** 



**OPAL BLEND** 



TUSCANY



**DARK BROWN** 



MIDNIGHT CHARCOAL



**OPAL BLEND** 



**SMALL RECTANGLE** 7 x 14 x 2<sup>3</sup>/<sub>8</sub>" 180 x 360 x 60mm





Refined surface and long-lasting color

# Beacon Hill Smooth 80 mm

#### **ADVANTAGES**

### **DRIVE FRIENDLY**

Can handle vehicular loads Ask about our base stabilization system



**LARGE RECTANGLE** 14 x 21 x 31/8" 360 x 540 x 80 mm



**SQUARE** 14 x 14 x 31/8" 360 x 360 x 80mm



**SMALL RECTANGLE** 7 x 14 x 31/8" 180 x 360 x 80mm



**ALMOND GROVE FUSION** 



**GRANITE FUSION** 



**OPAL BLEND** 



TUSCANY



**DARK BROWN** 



MIDNIGHT CHARCOAL



**OPAL BLEND** 



**SMALL RECTANGLE** 7 x 14 x 31/8" 180 x 360 x 80mm





Refined surface and long-lasting color

## **Artline**<sup>™</sup>

### **ADVANTAGES**

### **DRIVE FRIENDLY**

Can handle vehicular loads Ask about our base stabilization system



**GRANITE FUSION** 



73/8 x 87/8 x 23/4" 188 x 225 x 70mm

125 x 169 x 70mm



7<sup>3</sup>/<sub>8</sub> x 13<sup>1</sup>/<sub>4</sub> x 2<sup>3</sup>/<sub>4</sub>"

125 x 263 x 70mm

 $4\frac{7}{8} \times 6^{2}/_{3} \times 2^{3}/_{4}$ "  $4\frac{7}{8} \times 10^{1/3} \times 2^{3/4}$ "



7<sup>3</sup>/<sub>8</sub> x 17<sup>3</sup>/<sub>4</sub> x 2<sup>3</sup>/<sub>4</sub>" 188 x 450 x 70mm



 $4\frac{7}{8} \times 13\frac{1}{4} \times 2^{3}\frac{4}{4}$ " 125 x 338 x 70mm



 $4\frac{7}{8} \times 17^{3}/4 \times 2^{3}/4$ " 125 x 450 x 70mm

### 7 UNIT RANDOM BUNDLE

Granite Fusion with Series™ (Black Granite) accent





Refined surface and long-lasting color

# **Bristol Valley**°

### **ADVANTAGES**

### PEDESTRIAN FRIENDLY

Not recommended for vehicular



**GRANITE FUSION** 



SIERRA FUSION



**LARGE RECTANGLE** 14 x 21 x 2<sup>3</sup>/<sub>8</sub>" 360 x 540 x 60mm



**SQUARE** 14 x 14 x 2<sup>3</sup>/<sub>8</sub>" 360 x 360 x 60mm



**SMALL RECTANGLE** 7 x 14 x 2<sup>3</sup>/<sub>8</sub>" 180 x 360 x 60mm

#### **3 UNIT RANDOM BUNDLE**

Granite Fusion with Copthorne® (Basalt) accent



Refined surface and long-lasting color

### Mattoni™

Exclusive to **UNILOCK** 

### **ADVANTAGES**



Factory sealed to provide integral surface protection from stains


### **ANTIQUED FINISH**

Distressed, timeworn finish

### **DRIVE FRIENDLY**

Can handle vehicular loads
Ask about our base stabilization system







SABLE BLEND

**GRANITE BLEND NEW** 

DARK CHARCOAL







### **ENDURACOLOR**

Refined surface and long-lasting color

# Il Campo<sup>®</sup>

Exclusive to **UNILOCK** 

### **ADVANTAGES**

### **BRUSHED FINISH**

Graphically interesting etched lines

#### **DRIVE FRIENDLY**

Can handle vehicular loads
Ask about our base stabilization system





**GRANITE BLEND** 

SANDSTONE





DARK CHARCOAL

LIGHT GREY NEW



4 x 8 x 2<sup>3</sup>/<sub>4</sub>" 100 x 200 x 70mm Dark Charcoal Only



7 x 14 x 31/8" 180 x 360 x 80mm Dark Charcoal Only



8 x 16 x 2<sup>3</sup>/<sub>4</sub>" 200 x 400 x 70mm All colors

**p:** Granite Blend

**Bottom:** Brussels Dimensional Stone® (Sierra) with II Campo Dark Charcoal accent

and Ledgestone™ (Buff) coping





### ENDURACOLOR"

Refined surface and long-lasting color

## Series<sup>™</sup>

### **ADVANTAGES**

Granite, Quartz and Marble surface materials

### **DRIVE FRIENDLY**

Can handle vehicular loads Ask about our base stabilization system





**GLACIER** 

**MOUNTAIN MIST** 

### **BLACK GRANITE**



 $8 \times 8 \times 2^{3/4}$ " 200 x 200 x 70mm



 $4 \times 8 \times 2^{3}/4$ "  $100 \times 200 \times 70 mm$ Black Granite Only



 $8 \times 16 \times 2^{3}/4$ " 200 x 400 x 70mm

Lineo™ Dimensional Stone (Granite Blend) with Black Granite accent and Ledgestone™ (Grey) coping and pillar cap

Bottom: Glacier with Black Granite accent



### **Granito**<sup>™</sup>

Exclusive to **UNILOCK** 

### **ADVANTAGES**



Factory sealed to provide integral surface protection from stains

### ARTISTA™

Boldly mottled color finish


Random Bundle not recommended for vehicular Hex unit can handle vehicular loads



**NOTTE** RANDOM BUNDLE



SABIA RANDOM BUNDLE



NOTTE HEX



SABIA HEX





**SQUARE** 14 x 14 x 2<sup>3</sup>/<sub>8</sub>" 360 x 360 x 60mm



**SMALL RECTANGLE** 7 x 14 x 2<sup>3</sup>/<sub>8</sub>" 180 x 360 x 60mm



 $8 \times 8 \times 2^{3/4}$ "  $200 \times 200 \times 70 \text{mm}$ 

### **3 UNIT RANDOM BUNDLE**

**Pavers:** Notte and Sabia Hex unit mix (Blended on site)

Wall: U-Cara® Granite Fusion (Smooth) with Universal Coping (Midnight Charcoal) coping





# **Promenade Plank Paver**

## **ADVANTAGES**

## IL CAMPO FINISH

Graphically interesting etched lines

## **SERIES FINISH**

Granite, Quartz and Marble surface materials

### **DRIVE FRIENDLY**

Can handle vehicular loads Ask about our base stabilization system



**OPAL BLEND** 



**BLACK GRANITE** SERIES FINISH



LIGHT GREY NEW IL CAMPO FINISH



8 x 24 x 4" 200 x 600 x 100mm



STEEL GREY BLEND



**GRANITE BLEND** IL CAMPO FINISH



DARK CHARCOAL NEW IL CAMPO FINISH



4 x 16 x 4" 100 x 400 x 100mm



**OPAL BLEND** 



STEEL GREY BLEND



**OPAL BLEND** 



**BLACK GRANITE** SERIES FINISH



LIGHT GREY NEW IL CAMPO FINISH



DARK CHARCOAL NEW



STEEL GREY BLEND



**GRANITE BLEND** IL CAMPO FINISH



SANDSTONE



IL CAMPO FINISH



4 x 12 x 4" 100 x 300 x 100mm

Pavers: Steel Grey Blend, Opal Blend and Granite Blend (II Campo Finish) with Black Granite (Series Finish) accent Steps: Natural Stone (Black River)





# Revela<sup>™</sup> New

## **ADVANTAGES**

Enhanced surface appearance

## **DRIVE FRIENDLY**

Can handle vehicular loads
Ask about our base stabilization system









MICA GREY PEWTER

METALLIC GREY

ALLIC GREY SAVANNAH



**LARGE RECTANGLE** 14 x 21 x 31/8" 360 x 540 x 80mm



**SQUARE** 14 x 14 x 31/8" 360 x 360 x 80mm



**SMALL RECTANGLE** 7 x 14 x 31/8" 180 x 360 x 80mm

## **3 UNIT RANDOM BUNDLE**

 $\textbf{Pavers:} \ \ \mathsf{Mica}\,\mathsf{Grey}\,\mathsf{with}\,\mathsf{Town}\,\mathsf{Hall}^{\circ}(\mathsf{Basalt})\,\mathsf{accent}$ 

**Wall:** U-Cara® Granite Fusion (Pitched) and Opal Blend (Smooth) with Universal Coping (Light Grey) and Ledgestone™ Pillar Cap (Grey)



**SLAB**21 x 35 x 2<sup>3</sup>/<sub>8</sub>"
540 x 890 x 60mm
(See page 110)



## 

Refined surface and long-lasting color

# Senzo

Exclusive to **UNILOCK** 

## **ADVANTAGES**



Factory sealed to provide integral surface protection from stains

## **DRIVE FRIENDLY**

Can handle vehicular loads Ask about our base stabilization system





**MOCHA BROWN** 

MIDNIGHT CHARCOAL

**CREMO** 



8 x 16 x 2<sup>3</sup>/<sub>4</sub>" 200 x 400 x 70mm

Mocha Brown





# Tribeca Cobble<sup>™</sup> **⊘**

## **ADVANTAGES**

Granite, Quartz and Marble surface materials

## **PERMEABLE**

Can be installed to allow water to flow through

## DRIVE FRIENDLY

Can handle vehicular loads Ask about our base stabilization system



**CRYSTALLINE BASALT** 



PEPPERED GRANITE



**LARGE RECTANGLE** 51/8 x 12 x 2<sup>3</sup>/<sub>4</sub>" 130 x 305 x 70mm



**MEDIUM RECTANGLE** 51/8 x 9 x 2<sup>3</sup>/<sub>4</sub>" 130 x 230 x 70mm



**SMALL RECTANGLE** 51/8 x 7 x 2<sup>3</sup>/<sub>4</sub>" 130 x 175 x 70mm

## **3 UNIT RANDOM BUNDLE**

Crystalline Basalt with Peppered Granite accent



# **Umbriano**<sup>™</sup> 60mm

Exclusive to **UNILOCK** 

## **ADVANTAGES**



Factory sealed to provide integral surface protection from stains

## COLORFUSION™

Subtly mottled color finish

## PEDESTRIAN FRIENDLY

Not recommended for vehicular









FRENCH GREY

MIDNIGHT SKY

SUMMER WHEAT

WINTER MARVEL



**LARGE RECTANGLE** 14 x 21 x 2<sup>3</sup>/<sub>8</sub>" 360 x 540 x 60mm



**SQUARE** 14 x 14 x 2<sup>3</sup>/<sub>8</sub>" 360 x 360 x 60mm



**SMALL RECTANGLE**  $7 \times 14 \times 2^{3}/8$ "  $180 \times 360 \times 60$ mm



**SLAB**21 x 35 x 2<sup>3</sup>/<sub>8</sub>"
540 x 890 x 60mm
See Page 109

**3 UNIT RANDOM BUNDLE** 



# **Umbriano**<sup>™</sup> 70mm

Exclusive to **UNILOCK** 

## **ADVANTAGES**




Factory sealed to provide integral surface protection from stains

## COLORFUSION™

Subtly mottled color finish

24" slabs not recommended for vehicular All other sizes can handle vehicular loads



FRENCH GREY



**MIDNIGHT SKY** 



**SUMMER WHEAT** 



WINTER MARVEL



24 x 24 x 2<sup>3</sup>/<sub>4</sub>" 600 x 600 x 70mm



12 x 24 x 2<sup>3</sup>/<sub>4</sub>" 300 x 600 x 70mm



8 x 24 x 2<sup>3</sup>/<sub>4</sub>" 200 x 600 x 70mm





16 x 16 x 2<sup>3</sup>/<sub>4</sub>" 400 x 400 x 70mm



**HEX** 8 x 8 x 2<sup>3</sup>/<sub>4</sub>" 200 x 200 x 70mm

Summer Wheat





# **Umbriano**<sup>™</sup> 80mm

Exclusive to **UNILOCK** 

## **ADVANTAGES**



Factory sealed to provide integral surface protection from stains

## **COLORFUSION™**

Subtly mottled color finish

## **DRIVE FRIENDLY**

Can handle vehicular loads
Ask about our base stabilization system









FRENCH GREY

MIDNIGHT SKY

**SUMMER WHEAT** 

**WINTER MARVEL** 



**LARGE RECTANGLE** 14 x 21 x 31/8" 360 x 540 x 80mm



**SQUARE** 14 x 14 x 31/8" 360 x 360 x 80mm



**SMALL RECTANGLE** 7 x 14 x 31/8" 180 x 360 x 80mm



**SMALL RECTANGLE** 7 x 14 x 31/6" 180 x 360 x 80mm

**3 UNIT RANDOM BUNDLE** 



# **Umbriano**<sup>™</sup> 100mm

Exclusive to **UNILOCK** 

## **ADVANTAGES**



Factory sealed to provide integral surface protection from stains

## COLORFUSION™

Subtly mottled color finish

## PEDESTRIAN FRIENDLY

Not recommended for vehicular










**FRENCH GREY MIDNIGHT SKY** 

**SUMMER WHEAT** 

**WINTER MARVEL** 





ELEGANCE | RICHCLIFF





# **Richcliff**\*

Exclusive to **UNILOCK** 

Inspired by the texture of natural cut flagstone, Richcliff offers superior durability and timeless appeal ideal for driveways, patios, walkways and commercial projects. A multitude of stone textures were cast using Reala™ Technology, to ensure that finished projects will have a completely random and natural appearance. And unlike natural stone, which can crack, split and fade, Richcliff is virtually indestructible.



Dawn Mist



ELEGANCE | RICHCLIFF

Deep rich colors and unique textures

# **Richcliff**°

Exclusive to **UNILOCK** 

## **ADVANTAGES**

## REALA™

Cast from natural stone

## ULTIMA™

Up to 4x stronger than poured-in-place concrete

## **DRIVE FRIENDLY**

Random Bundle can handle vehicular loads Ask about our base stabilization system







**PEBBLE TAUPE** 



PEBBLE TAUPE / DAWN MIST BLENDED ON SITE



**SMOKE SHALE** 



**RECTANGLE** 12 x 9 x 2<sup>3</sup>/<sub>8</sub>" 300 x 226 x 60mm



**SQUARE** 9 x 9 x 23/8" 226 x 226 x 60mm



SMALL RECTANGLE 6 x 9 x 23/8" 150 x 226 x 60mm



LARGE RECTANGLE 21 x 12 x 23/8" 528 x 302 x 60mm

NOT RECOMMENDED FOR DRIVEWAYS

**3 UNIT RANDOM BUNDLE** 







# Courtstone<sup>®</sup>

Exclusive to **UNILOCK** 

The polished look of Courtstone brings a luxurious, old-world elegance to driveways and walkways, with Ultima™ Concrete Technology providing up to four times the strength of conventional poured concrete. Using Reala™ Technology, the unique shapes of Courtstone were cast from real European cobblestones, but manufactured with a consistent base for efficient installation and superior interlock. It's a look that has remained popular for centuries.





# Courtstone<sup>®</sup>

Exclusive to **UNILOCK** 



**BASALT** 



**DAWN MIST** 



**XL RECTANGLE** 51/8 x 83/8 x 23/8" 130 x 215 x 60mm



LARGE RECTANGLE 51/8 x 71/4 x 23/8" 130 x 185 x 60mm



51/8 x 61/2 x 23/8" 130 x 165 x 60mm



51/8 x 53/4 x 23/8" 130 x 145 x 60mm



BASALT / BELGIAN BLUE BLENDED ON SITE

DAWN MIST / PEBBLE TAUPE BLENDED ON SITE

SQUARE 51/8 x 51/8 x 23/8" 130 x 130 x 60mm

## **ADVANTAGES**

## REALA™

Cast from natural stone

## ULTIMA™

Up to 4x stronger than poured-in-place concrete

## **DRIVE FRIENDLY**

Can handle vehicular loads Ask about our base stabilization system



**BELGIAN BLUE** 



**PEBBLE TAUPE** 





**SMALL RECTANGLE** 









# Town Hall @

Exclusive to **UNILOCK** 

The substantial proportions and unique color blending of Town Hall are modeled after historic North American clay street pavers. The timeless look makes it an excellent choice for driveways, patios, walkways and more, in either traditional or permeable applications. The rich colors and classic shape also make it popular for borders, banding and other accents. To ensure projects have a random appearance, Town Hall textures were cast from a multitude of different surfaces using Reala™ Technology. The result is vintage, streetscape charm that stands the test of time.





Deep rich colors and unique textures

# Town Hall®

Exclusive to **UNILOCK** 

## **ADVANTAGES**

## REALA™

Cast from historic brick

## ULTIMA™

Up to 4x stronger than poured-in-place concrete

## **PERMEABLE**

Can be installed to allow water to flow through

## **DRIVE FRIENDLY**

Can handle vehicular loads
Ask about our base stabilization system



**BURGUNDY RED** 



HERITAGE RED



**BURNT CLAY** 



**HERITAGE CLAY** 



OLD OAK



HERITAGE 2 COLOR BLEND BLENDED ON SITE



3 COLOR BLEND BLENDED ON SITE



**BASALT** 



**STANDARD** 4 x 9<sup>3</sup>/<sub>4</sub> x 2<sup>3</sup>/<sub>4</sub>" 100 x 250 x 70mm

Basalt







# Copthorne<sup>®</sup>

Exclusive to **UNILOCK** 

Inspired by the rich color and timeworn beauty of European street pavers, Copthorne offers more delicate dimensions than Town Hall\*. These proportions make it possible to design curved walkways and borders using Copthorne without the need for cutting. Cast using Reala\*\* Technology for an authentic surface appearance, and Ultima\*\* Concrete Technology to deliver up to four times the strength of conventional poured concrete, Copthorne offers timeless beauty.





# Copthorne<sup>®</sup>

Exclusive to **UNILOCK** 

## **ADVANTAGES**

## REALA™

Cast from natural stone

## ULTIMA™

Up to 4x stronger than poured-in-place concrete

## **DRIVE FRIENDLY**

Can handle vehicular loads Ask about our base stabilization system



**BURGUNDY RED** 



**OLD OAK** 










**BURNT CLAY** 



**3 COLOR BLEND BLENDED ON SITE** 




**BASALT** 



STEEL BLUE



Pavers: 3 Color Blend (Burgundy Red, Burnt Clay and Old Oak) with Brussels Block® (Sandstone) accent **Wall:** Rivercrest® Wall (Buff) with Ledgestone™ (Buff) coping and steps





## $\textbf{UNILOCK}^{\circ}\,\textbf{COLLECTION}\,\textbf{OF}$

# Slabs

For light duty patios, porch overlays and roof decks, our slab collection offers choices in natural stone, porcelain and durable concrete.



## **CLASSIC**

# Metro Slab<sup>™</sup>

## **ADVANTAGES**

## Classic **Coat**

Factory sealed to protect surface texture and color

## PEDESTRIAN FRIENDLY

Not recommended for vehiculars





MIDNIGHT CHARCOAL



SANDSTONE

LIMESTONE



15 x 30 x 2<sup>3</sup>/<sub>4</sub>" 380 x 760 x 60mm

Limestone and Sandstone Mix with Midnight Charcoal accent





# Promenade<sup>™</sup> Plank

## **ADVANTAGES**

## IL CAMPO FINISH

Graphically interesting etched lines

## **SERIES FINISH**


Granite, Quartz and Marble surface materials

## **DRIVE FRIENDLY**

Can handle vehicular loads
Ask about our base stabilization system



**OPAL BLEND** SMOOTH FINISH



GRANITE BLEND IL CAMPO° FINISH



LIGHT GREY IL CAMPO® FINISH NEW



STEEL GREY BLEND SMOOTH FINISH



**BLACK GRANITE** SERIES™ FINISH



DARK CHARCAOL IL CAMPO® FINISH NEW



8 x 24 x 4" 200 x 600 x 100mm

Black Granite



# Beacon Hill<sup>™</sup> Smooth Slab

**ADVANTAGES** 

PEDESTRIAN FRIENDLY
Not recommended for vehicular




**GRANITE FUSION** 



**OPAL BLEND** 



**TUSCANY** 



21 x 28 x 2<sup>3</sup>/<sub>8</sub>" 540 x 710 x 60mm

Granite Fusion





## **ENDURACOLOR**

Refined surface and long-lasting color

# **Arcana**<sup>™</sup> Slab

Exclusive to **UNILOCK** 

## **ADVANTAGES**

Enhanced surface appearance



Factory sealed to provide integral surface protection from stains

## PEDESTRIAN FRIENDLY

Not recommended for vehicular





## MODENA



CORVARA





23% x 23% x 2" 610 x 610 x 50mm

Modena





# **Umbriano**<sup>™</sup> Slab

Exclusive to **UNILOCK** 

#### **ADVANTAGES**



Factory sealed to provide integral surface protection from stains

#### COLORFUSION™

Subtly mottled color finish

#### PEDESTRIAN FRIENDLY

Not recommended for vehicular







FRENCH GREY

MIDNIGHT SKY

**SUMMER WHEAT** 

WINTER MARVEL



21 x 35 x 23/8" 540 x 890 x 60mm



8 x 24 x 2<sup>3</sup>/<sub>4</sub>" 200 x 600 x 70mm



12 x 24 x 2<sup>3</sup>/<sub>4</sub>" 300 x 600 x 70mm



24 x 24 x 2<sup>3</sup>/<sub>4</sub>" 600 x 600 x 70mm



18 x 36 x 4" 450 x 900 x 100mm



36 x 36 x 4" 900 x 900 x 100mm

Winter Marvel with Town Hall\* (Basalt) accent



#### **ENDURACOLOR**

Refined surface and long-lasting color

# **Revela**<sup>™</sup> Slab

# New

#### **ADVANTAGES**

Enhanced surface appearance

#### PEDESTRIAN FRIENDLY

Not recommended for vehicular



**MICA GREY** 



**METALLIC GREY** 



PEWTER



SAVANNAH



**SLAB** 21 x 35 x 23/6" 540 x 890 x 60mm

Mica Grey

# SLABS | REVELA & PORCELAIN TILE

# Porcelain Tile Slabs

Suitable for wood deck and concrete overlays.

#### PEDESTRIAN FRIENDLY

Not recommended for vehicular









GOTHAM BEIGE DELCONCAUSA



**GOTHAM GREY** DELCONCAUSA



TRAVSTONE BEIGE DELCONCA USA



TRAVSTONE NOCE DELCONCA USA



DAVINCI DRIFTWOOD DELCONCAUSA



**BEOLA BIANCA** CAESAR



**GRAUSTEIN** CAESAR





**EPOKAL GREY** DELCONCA



LASCALA BEIGE DELCONCA USA



LASCALA GREY DELCONCAUSA



ARBOR BIANCO DELCONCA USA



**UNILOCK COSMIC GREY NEW** 



UNILOCK DOVE GREY TRAVERTINE NEW



16 x 32 x <sup>3</sup>/<sub>4</sub>" 400 x 800 x 20mm

Please contact your contractor or a local Unilock Authorized Dealer for more information and availability. **LOOKING FOR MORE INFORMATION?** Visit Unilock.com to download a Porcelain Tile Brochure.





# **Natural Stone**

**SANDSTONE & LIMESTONE** 

Suitable for pool decks, wood decks, patios, entrances and concrete overlays.

#### PEDESTRIAN FRIENDLY

Not recommended for vehicular



**GREYFIELD** SANDSTONE



STONE CLIFF GREY SANDSTONE



INDIAN COAST SANDSTONE



**BLACK RIVER** LIMESTONE



12 x 24 x 7/8" 300 x 600 x 22mm



24 x 24 x 7/8" 600 x 600 x 22mm



24 x 36 x 1/8" 600 x 900 x 22mm

Please contact your contractor or a local Unilock Authorized Dealer for more information and availability.

**Top:** Indian Coast **Bottom:** Stone Cliff Grey with Rivercrest\* Firepit



# **Natural Stone**

**GRANITE** 

Suitable for pool decks, wood decks, patios, entrances and concrete overlays.

#### PEDESTRIAN FRIENDLY

Not recommended for vehicular



**BLACK OYSTER** 

CASTLE GREY



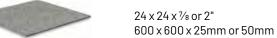
**GALAXY FROST** 







12 x 36 x 2" 300 x 900 x 50mm



Please contact your contractor or a local Unilock Authorized Dealer for more information and availability.

Galaxy Frost with Black Oyster accent





Pavers: Tuscan Bucine Bluestone with Series™ (Black Granite) accents Wall: U-Cara\* (Granite Fusion Pitched) with Series (Black Granite) accents

Please contact your contractor or a local Unilock Authorized Dealer for more information and availability.

## LOOKING FOR MORE INFORMATION?

Visit Unilock.com to download a Natural Stone Brochure.



## **Natural Stone**

TUSCAN BUCINE BLUESTONE

Exclusive to **UNILOCK** 



Suitable for pool decks, wood decks, patios, entrances and concrete overlays.

#### PEDESTRIAN FRIENDLY

Not recommended for vehicular




#### **FLAMED SANDSTONE**

# Bring a little bit of Florence and Tuscany to your project with Bucine Bluestone, exclusively from Unilock.

The material of choice for leading artists in the history of Italian art and Renaissance, this stone has been widely used for centuries.

Our Bucine Bluestone is a sandstone, sourced directly from Italy. A classic material of beautiful, uniform grey color, it is highly durable for outdoor use, extremely versatile, easy to maintain and combines well with many other colors and materials.







UNILOCK® COLLECTION OF

# Retaining Walls & Vertical Features

Unlimited creative possibilities exist for retaining soil or building vertical features like grill islands and firepits. Now the durability of EnduraColor™ is available, thanks to our U-Cara® Multi-Face Wall System.

**Wall:** U-Cara® Granite Fusion Pitched with Opal Smooth accent and Universal Coping (Light Grey) **Pavers:** Beacon Hill™ Smooth (Granite Fusion) with Town Hall® (Basalt) accent



WALLS | U-CARA



#### **ENDURACOLOR**

# **U-Cara**°

Multi-Face Wall System

Exclusive to **UNILOCK** 

This patented wall system, exclusive to Unilock, represents a revolution in wall design. With U-Cara it's now possible to design walls, pillars, planters, fire features, grill islands and more, with the refined surface and long-lasting color of exclusive Unilock EnduraColor finishes.



#### Did You Know?

In 2019, U-Cara received the "red dot" award for high design quality and innovation.

#### **PITCHED FINISH**





**GRANITE FUSION** 



BLACK GRANITE 3" PANEL ONLY

#### **SERIES**<sup>™</sup> **FINISH**



#### **SMOOTH FINISH**

**ALMOND GROVE FUSION** 









**ALMOND GROVE FUSION** 

**GRANITE FUSION** 

**OPAL BLEND** 

**TUSCANY** 

#### **UMBRIANO FINISH**










**FRENCH GREY** 


**MIDNIGHT SKY** 

**SUMMER WHEAT** 

**WINTER MARVEL** 

Granite Fusion (Pitched) and Opal Blend (Smooth) accent and Natural Stone step treads and coping





#### LEFT


U-Cara Opal Blend (Smooth) with Universal Coping (Light Grey)

#### RIGHT

U-Cara Granite Fusion (Pitched) with Series" (Black Granite) accent and Ledgestone" (Grey) coping

#### BOTTOM

U-Cara Summer Wheat (Umbriano Finish) with Umbriano pavers (Summer Wheat) with Town Hall\* (3 Color Blend) accent





Refined surface and long-lasting color

## **U-Cara**<sup>®</sup>

#### Multi-Face Wall System

Exclusive to **UNILOCK** 

U-Cara Fascia Panels can be placed anywhere along the patented SureTrack™ Backer Block, allowing for pattern, color and texture combinations that are impossible to achieve with other systems. The design possibilities are endless for single or double sided vertical landscape features and retaining walls.

#### **CHOOSE YOUR BASE UNIT**



U-GRIP™ BASE PAD 14 x 19 x 2" 355 x 482 x 55mm

#### **ADVANTAGES**

UMBRIANO™ FINISH **COLORFUSION™** Subtly mottled color finish

SERIES<sup>™</sup> FINISH Granite, Quartz and Marble surface materials

#### **CHOOSE A BACKER SIZE**



SURETRACK STANDARD BACKER 6 x 8 x 6" 150 x 200 x 150mm



SURETRACK LARGE/CORNER BACKER 6 x 7 x 12" 150 x 175 x 300mm



SURE TRACK **CORNER INSERT** L = 2"50mm

#### **CHOOSE PANEL SIZES**



**6"STANDARD FASCIA PANEL** 6 x 18½ x 23/8" 150 x 466 x 60mm



STANDARD FASCIA **HALF PANEL** 6 x 91/4 x 23/8" 150 x 233 x 60mm



**CLOSED-END FASCIA PANEL** 6 x 21 x 23/8" 150 x 540 x 60mm



**3" FASCIA PANEL**  $3 \times 9\frac{1}{4} \times 2\frac{3}{8}$ " 75 x 233 x 60mm SERIES FINISH ONLY

#### 2 UNIT CORNER BUNDLE

#### **CHOOSE PANEL STYLES**



**PITCHED** 

**SMOOTH** 



**UMBRIANO** 



**SERIES** 



**CHOOSE COPING** 



**UNIVERSAL COPING** 14 x 19 x 2<sup>3</sup>/<sub>4</sub>" 355 x 482 x 70mm

See page 158 for more coping options

US Pat. 9,453,341 (International Patents Pending)





#### LEFT


Rapid Pillar System (Buff) with Ledgestone™ (Buff) pillar caps and Rivercrest Wall (Buff) risers with Ledgestone (Buff) treads

#### RIGHT

Coastal Slate with Natural Stone (Black River) coping

#### BOTTOM

Coastal Slate with Copthorne®
(Basalt) accent
Pavers: Umbriano® (Winter Marvel) and
Courtstone® (Basalt) accent



# Rivercrest<sup>\*</sup> Wall

Exclusive to **UNILOCK** 

#### **ADVANTAGES**

#### REALA™

Cast from natural stone

#### **COPING OPTIONS**

We recommend using Ledgestone™ or Natural Stone.



#### Did You Know?

In 2013, Rivercrest received the "red dot" award for high design quality and innovation.



**BUFF** 

#### **RIVERCREST FIREPIT KIT**



UNILOCK REDUCED SMOKE INSERT option also available. See page 147.



**COASTAL SLATE** 

#### **RAPID PILLAR SYSTEM**



COMPLETED UNIT SHOWN PILLAR CAP SOLD SEPARATELY



PILLAR UNIT 20 x 20 x 4½" 500 x 500 x 114mm CENTER OPENING 9 x 9"



**STANDARD UNIT 1** 8 x 9-10 x 2½" 200 x 230-250 x 57mm



**STANDARD UNIT 2** 12 x 9-10 x 2<sup>1</sup>/<sub>4</sub>" 300 x 230-250 x 57mm



**STANDARD UNIT 3** 12 x 9-10 x 21/4" 300 x 230-250 x 57mm



**STANDARD UNIT 4** 17 x 9-10 x 21/4" 425 x 230-250 x 57mm

#### 4 UNIT RANDOM BUNDLE



**JUMPER UNIT 1** 8 x 9-10 x 4½" 200 x 230-250 x 114mm



JUMPER UNIT 2 12 x 9-10 x 4½" 300 x 230-250 x 114mm



JUMPER UNIT 3 12 x 9-10 x 4½" 300 x 230-250 x 114mm



JUMPER UNIT 4 17 x 9-10 x 4½" 425 x 230-250 x 114mm



JUMPER CORNER UNIT 12 x 9-10 x 4½" 300x 230-250 x 114mm

#### **4 UNIT JUMPER BUNDLE**



**LONG CORNER UNIT** 17½ x 9-10 x 2½" 450 x 230-250 x 57mm



**SHORT CORNER UNIT** 14½ x 9-10 x 2½" 375 x 230-250 x 57mm




**U-GRIP**<sup>™</sup> **BASE PAD** 14 x 19 x 2" 355 x 482 x 55mm





#### RETAINING AND GARDEN WALLS

Grindstone





Naturally detailed surface

# **Mackinaw**<sup>™</sup>

#### **ADVANTAGES**

#### REALA™

Cast from natural stone

#### **COPING OPTIONS**

Coping is optional, we recommend natural stone.





**COASTAL SLATE** 

**GRINDSTONE** 



**LARGE WEDGE** 5½ x 28½ (25½) x 9" 140 x 720 (650) x 230mm




**MEDIUM WEDGE** 5½ x 20 (17) x 9" 140 x 510 (430) x 230mm



**SMALL WEDGE** 5½ x 11½ (8½) x 9" 140 x 290 (220) x 230mm



**CORNER/PILLAR UNIT** 5½ x 17½ x 9" 140 x 440 x 230mm



#### LEFT

Granite Blend with Midnight Charcoal accent and Natural Stone (Black River) coping

#### RIGHT

Granite Blend with Series™ (Black Granite) accent and Ledgestone™ (Grey) coping and pillar cap

#### воттом

Midnight Charcoal with Granite Blend accent



# WALLS | LINEO DIMENSIONAL STONE

#### **CLASSIC**

# Lineo<sup>™</sup> Dimensional Stone

#### **COPING OPTIONS**

We recommend using Ledgestone™, Natural Stone, Universal Coping or Umbriano™ coping.







SANDSTONE

GRANITE BLEND MIDNIGHT CHARCOAL



4 x 24 x 8" 100 x 600 x 200mm



4 x 20 x 8" 100 x 500 x 200mm



4 x 16 x 8" 100 x 400 x 200mm



4 x 12 x 8" 100 x 300 x 200mm

#### 4 UNIT RANDOM BUNDLE



**PILLAR UNIT / CORNER UNIT** 4 x 16 x 8" 100 x 400 x 200mm



**LEDGESTONE™ PILLAR CAP** 29 x 29 x 4" 740 x 740 x 100mm See page 140.



**U-GRIP**<sup>™</sup> **BASE PAD** 14 x 19 x 2" 355 x 482 x 55mm





#### **CLASSIC**

# Brussels Dimensional Stone<sup>®</sup>

#### **COPING OPTIONS**

We recommend using Ledgestone™, Natural Stone, Universal Coping, Brussels Fullnose™ or Umbriano™ coping.



LIMESTONE M



**MAHOGANY** 



**SANDSTONE** 



**SIERRA** 



MIDNIGHT CHARCOAL



**STANDARD** 12 x 4 x 8" 300 x 100 x 200mm



**U-GRIP**<sup>™</sup> **BASE PAD** 14 x 19 x 2" 355 x 482 x 55mm

#### **SUNSET FIREPIT KITS**

Round



Square



Available Colors: Desert Sand, Mahogany Ash and Sandstone. See page 147 for details.

**Top:** Limestone Water Feature with Copthorne\* (Basalt) accent and Natural Stone (Stone Cliff Grey) coping with Copthorne\* (Basalt) pavers

**Bottom:** Sandstone Grill Island with Series™ (Black Granite) accent and Brussels Fullnose (Sandstone) ledge and Brussels Block\* (Sandstone) pavers



#### **CLASSIC**

# Pisa2<sup>™</sup>

#### **COPING OPTIONS**

We recommend using Natural Stone, Universal Coping or Pisa Coping.







NATURAL

**GRANITE** 





STANDARD 8 x 12 x 6" 200 x 300 x 150mm



**SIERRA** 

**MAHOGANY** 

**TAPERED** 8 x 12 x 6" 200 x 300 x 150mm



CORNER 8 x 12 x 6" 200 x 300 x 150mm



24" COPING 12 x 24 x 3" 300 x 600 x 75mm



U-GRIP™ BASE PAD 14 x 19 x 2" 355 x 482 x 55mm

Granite with Natural Stone (Black River) pillar cap



# WALLS | PISA SMOOTH

#### **CLASSIC**


# **Pisa Smooth**

#### **COPING OPTIONS**

We recommend using Ledgestone™, Natural Stone, Universal Coping or Pisa Coping.



**CLIFFSIDE GREY** 



**GRANITE BLEND** 



**IRISH COAST** 



SANDY BEACH



**STANDARD** 10<sup>3</sup>/<sub>4</sub> x 21<sup>1</sup>/<sub>2</sub> x 3<sup>3</sup>/<sub>4</sub>" 275 x 550 x 85mm



**COPING**13<sup>3</sup>/<sub>4</sub> × 21<sup>1</sup>/<sub>2</sub> × 3<sup>3</sup>/<sub>4</sub>"
350 × 550 × 85mm



**CORNER** 10<sup>3</sup>/<sub>4</sub> x 21/<sub>2</sub> x 3<sup>3</sup>/<sub>4</sub>" 275 x 550 x 85mm



**U-GRIP**<sup>™</sup> **BASE PAD** 14 x 19 x 2" 355 x 482 x 55mm



# WALLS | SIENASTONE SMOOTH

#### **CLASSIC**

# SienaStone<sup>™</sup> Smooth



**GRANITE BLEND** 



**STANDARD 375** 14<sup>3</sup>⁄<sub>4</sub> x 47<sup>1</sup>⁄<sub>4</sub> x 7" 375 x 1200 x 180mm



**CORNER UNIT 375** 14<sup>3</sup>/<sub>4</sub> x 47<sup>1</sup>/<sub>4</sub> x 7" 375 x 1200 x 180mm



**COPING 383** 15 x 47½ x 7" 383 x 1200 x 180mm



#### **CLASSIC**

# **SienaStone**<sup>™</sup>



NATURAL



**STANDARD 925** 37½ x 47¼ x 7¼" 925 x 1200 x 185mm



**CORNER 45° (left & right)** 20 x 431/3 x 71/4" 500 x 1100 x 185mm



**STANDARD 500** 20 x 471/4 x 71/4" 1500 x 200 x 185mm



**CORNER 90° (left & right)**  $20 \times 43 \frac{1}{3} \times 7\frac{1}{4}$ "  $500 \times 1100 \times 185$ mm



**STANDARD 333** 13 x 471/4 x 71/4" 333 x 1200 x 185mm



**COPING**20 x 47½ x 7½"
500 x 1200 x 185mm

See page 138 for SienaStone Steps.



#### CLASSIC

# **StackStone**<sup>™</sup>





GRANITE

MAHOGANY



NEVADA



**COPING** 8 x 8 x 4" 200 x 200 x 100mm

Granite





UNILOCK° COLLECTION OF

# Steps, Treads, Coping & Caps

From classic, fullnose shapes to pitched-face edges, our steps, treads and coping offer a wide variety of choices for the finishing touch on your project.

**Wall:** U-Cara® Granite Fusion (Pitched) with Natural Stone coping and steps **Pavers:** Beacon Hill™ Flagstone (Granite Fusion) with Town Hall® (Basalt) accent

# **Unilock Steps**

### $Ledgestone^{\text{\tiny{M}}}$



**BUFF** 



**GREY** 



**48" STEP** 24 x 48 x 6" 610 x 1220 x 150mm



REALA™
Cast from natural stone
STONEMARK™

#### **SienaStone**<sup>™</sup>



**BROWN** 



GRANITE



**MAHOGANY ASH** 



NATURAL



**STEP**20 x 471/4 x 71/4"
500 x 1200 x 185mm

#### SienaStone<sup>™</sup> Smooth



**GRANITE BLEND NEW** 



**LIGHT GREY** 



**TAN** 



MIDNIGHT CHARCOAL



**48" STEP** 20 x 471/4 x 71/4" 500 x 1200 x 180mm

**72" STEP** 20 x 70<sup>3</sup>/<sub>4</sub> x 71/<sub>4</sub>" 500 x 1800 x 180mm

**NOTE**: 2 Edge details available on the same unit (Chamfer and Rounded) Contact a Unilock representative for more information.

#### Canadian Granite \*



WHITE MOUNTAIN WHILE QUANTITIES LAST



**DEER RIDGE** 



**BLACKRIDGE** 

AVAILABLE IN BOTH ROCK FACE AND SMOOTH



**4' LENGTH** 16 x 471/4 x 7" 400 x 1200 x 180mm

**6' LENGTH** 16 x 70<sup>3</sup>/<sub>4</sub> x 7" 400x 1800 x 180mm

ROCK FACE ONLY



CURB
6 x 36 x 8"
150 x 910 x 200mm
AVAILABLE IN
BLACKRIDGE ONLY

#### **Natural Stone**

**SANDSTONE & LIMESTONE** 

AVAILABLE IN BOTH ROCK FACE AND SMOOTH



INDIAN COAST SANDSTONE



**GREYFIELD SANDSTONE** 

AVAILABLE IN ROCK FACE ONLY



STONE CLIFF GREY SANDSTONE



**BLACK RIVER LIMESTONE** 



**4' LENGTH** 16 x 471/4 x 6" 400 x 1200 x 150mm

**6' LENGTH** 16 x 70<sup>3</sup>/<sub>4</sub> x 6" 400 x 1800 x 150mm

#### **Natural Stone**

**FLAMED SANDSTONE** 



**TUSCAN BUCINE BLUESTONE** 





**STEP**24 x 48 x 6"
600 x 1200 x 150mm

# **Unilock Coping & Caps**

#### $Ledgestone^{\text{\tiny{M}}}$

SPECIAL ORDER PRODUCT



**BUFF** 



**GREY** 



**COPING UNIT** 12 x 24 x 2<sup>3</sup>/<sub>4</sub>" 300 x 610 x 70mm



**CLOSED END COPING** 

12 x 24 x 2<sup>3</sup>/<sub>4</sub>" 300 x 610 x 70mm



**FULLNOSE COPING** 

12 x 24 x 2<sup>3</sup>/<sub>8</sub>" 300 x 610 x 60mm



24" PILLAR CAP 24 x 24 x 31/8" 600 x 600 x 90mm

29" PILLAR CAP

29 x 29 x 4" 740 x 740 x 100mm

REALA™

Cast from natural stone

STONEMARK

### **Universal Coping**



**TAN** 

**LIGHT GREY** 



MIDNIGHT CHARCOAL



**ENDURACOLOR** 

14 x 19 x 2<sup>3</sup>/<sub>4</sub>" 360 x 480 x 70mm

#### Pisa2®

**GRANITE** 

**NATURAL** 





**MAHOGANY ASH** 





**SIERRA** 



24" COPING  $12 \times 24 \times 3$ "  $300 \times 600 \times 75 mm$ 

#### Exclusive to **UNILOCK**

#### **Umbriano**™ Coping



**FRENCH GREY** 



MIDNIGHT SKY



**SUMMER WHEAT** 



**WINTER MARVEL** 



**CHAMFERED** 14 x 24 x 2<sup>3</sup>/<sub>8</sub>" 360 x 600 x 60mm



**FULLNOSE** 14 x 24 x 2<sup>3</sup>/<sub>8</sub>" 360 x 600 x 60 mm

ENDURACOLOR"

#### Canadian Granite \*



WHITE MOUNTAIN WHILE QUANTITIES LAST



**DEER RIDGE** 



**BLACKRIDGE** 

AVAILABLE IN BOTH ROCK FACE AND SMOOTH



**4' LENGTH** 14 x 48 x 2" 360 x 1200 x 50mm

**6' LENGTH** 14 x 72 x 2" 360x 1830 x 50mm

**ROCK FACE ONLY** 



**PILLAR CAP** 28 x 28 x 2" 710 x 710 x 50mm

#### **Natural Stone**

**SANDSTONE & LIMESTONE** 

AVAILABLE IN BOTH ROCK FACE AND SMOOTH



INDIAN COAST SANDSTONE



**GREYFIELD SANDSTONE** 

AVAILABLE IN ROCK FACE ONLY



STONE CLIFF GREY SANDSTONE



**BLACK RIVER LIMESTONE** 



4' LENGTH

14 x 48 x 2" 360 x 1200 x 50mm

**6' LENGTH** 14 x 72 x 2" 1830 x 360x 50mm

#### **Natural Stone**

FLAMED SANDSTONE



**TUSCAN BUCINE BLUESTONE** 






**COPING**14 x 48 x 2"
356 x 1200 x 50mm



**PILLAR CAP** 24 x 24 x 2" 600 x 600 x 50mm





# Making Your Project Unique

Using Unilock finishing touches can make all the difference in the world to your finished product. With special attention to the details, your landscape dreams can soar above your expectations!

Wall: U-Cara® Granite Fusion (Pitched) with Opal Blend (Smooth) accent and Universal Coping (Light Grey)

Pavers: Umbriano™ (French Grey) with Town Hall® (Basalt) accent

# **Borders & Banding**

The creative use of Unilock borders and banding adds a touch of elegance to your driveway, walkway, patio or vertical features. Use them to enhance your design selections and create distinctive designs.



PAVER Richcliff\* (Smoke Shale)
ACCENT Courtstone\* (Basalt)



PAVER Mattoni™ (Granite Blend) ACCENT Mattoni (Dark Charcoal)



PAVER Revela™ Slab (Metallic Grey) ACCENT Copthorne (Basalt)



PAVER Courtstone (Basalt)
ACCENT Copthorne (Steel Blue)



PAVER Umbriano™ (French Grey) ACCENT Beacon Hill™ Smooth (Opal Blend)



PAVER Beacon Hill™ Flagstone (Granite Fusion) ACCENT Town Hall® (Basalt)



PAVER Umbriano (Summer Wheat) ACCENT Copthorne (3 Color Blend)



PAVER Copthorne (Basalt/Steel Blue)
ACCENT Copthorne (Basalt)



PAVER Umbriano Hex (Winter Marvel, Midnight Sky & French Grey)

ACCENT Mattoni (Dark Charcoal) & Umbriano Winter Marvel







WALL Rivercrest\*(Coastal Slate)
ACCENT Copthorne\*(Basalt)



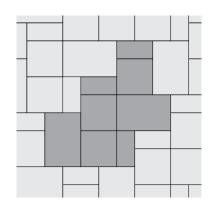
WALL U-Cara (Opal Blend Smooth)
ACCENT U-Cara (Series Black Granite)



WALL Lineo™ (Granite Blend) ACCENT II Campo (Dark Charcoal)



WALL U-Cara (Granite Fusion Smooth) ACCENT U-Cara (Midnight Sky Umbriano)



### **LAYING PATTERNS**

One of the factors that makes your landscape project unique, is the laying pattern you choose. Your contractor can recommend choices that will utilize the best laying pattern for the product you've selected.

Ask about our Product Resource Guide or visit Unilock.com for laying patterns.

#### **JOINTING SAND COLOR CHOICE**

Jointing sand color is another way to enhance your landscape dreams, offering a remarkable visual effect by creating stunning contrasts that can visually tie a hardscape together.



**BLACK SAND** 



**TAN SAND** 



**GREY SAND** 

### Firepits & Fire Features

Imagine the pure joy of sitting around an outdoor firepit with your friends and family! Envision getting cozy on a cool night and enjoying the mesmerizing flames from your backyard Unilock firepit or fireplace. It's a dreamer's dream come true!



Unilock products can be used to build a custom fire feature that's perfect for your project.



### **Pre-built Fireplaces**

SPECIAL ORDER



**BELLA**Rivercrest® Wall and Series accents.



**TUSCANY**Brussels Dimensional Stone® and Copthorne®accents.



TOP: Rivercrest\* Fireplace with Series accent and Universal Coping BOTTOM: Lineo\*\* Dimensional Stone with Ledgestone\*\* Coping

### **Rivercrest Firepit Kit**



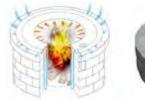
### Sunset Firepit Kit Square shape also available.



### UNILOCK REDUCED SMOKE INSERT

ZENTRO TECHNOLOGY FIREPIT INSERT AVAILABLE FOR ALL FIREPIT KITS.

There's nothing like relaxing around a roaring fire to bring family and friends closer together. But with ordinary firepits, smoke always blows in someone's face – usually yours. With Unilock Reduced Smoke Inserts, stinging eyes are a thing of the past. Zentro's patent-pending technology reburns smoke before it gets anywhere near your eyes. Say hello to good times and goodbye to smoke.







Each firepit kit comes with a firepit grill that fits securely into the firepit.



**REMEMBER:** To ensure a long lasting fire feature, direct exposure to extreme heat from an open flame should be avoided. Always construct fire features with a protective heat barrier such as a metal insert, refractory blocks or approved firebrick to prevent potential heat damage.

**NOTE:** Large fires and extreme heat are detrimental to concrete.

### **Outdoor Kitchens**

The evolution of the backyard BBQ is a Unilock specialty.
We have a fabulous selection of products to help build custom grill islands and outdoor kitchens that fit your space perfectly and will make you the culinary star of the neighborhood!

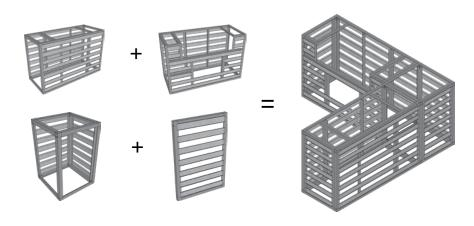




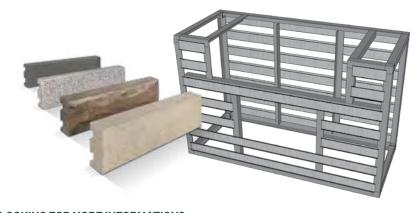


### U-Cara<sup>®</sup> Modular System

The U-Cara® Modular System offers a variety of aluminum frames that can be mixed and matched to construct vertical features like grill islands. Speak to your contractor to select a design and a U-Cara fascia panel finish to suit your project.



With the U-Cara Modular System you can build Grill Islands, Bars, Back splashes, Fire Tables and Pillars.



**LOOKING FOR MORE INFORMATION?**Visit Unilock.com to download the U-Cara Modular System Brochure.





### **Pillars & Water Features**

### **Pillars**


Pillars add a sense of permanence and strength to your landscape dreams, creating visual interest with height variation and functionality. Pillars are great for creating a visual anchor to walls and a place for extra lighting. By adding pillars, you can let your imagination run wild!





**Looking for Something Different?**Speak to your contractor about using Unilock products to build a custom feature that's just right for your project.







### **Water Features**

From fountains and ponds to waterfalls and custom water features, these soothing additions are a popular way to enhance your landscape. Unilock products can be used to build an endless variety of water features, perfect for your landscape dream.





### **U-Cara Wall Mount System**

The U-Cara Wall Mount System allows you to put the finishing touches on your project by cladding existing structures like unsightly exposed foundation areas or concrete steps with U-Cara fascia panels.





LOOKING FOR MORE INFORMATION? Visit Unilock.com to download the U-Cara Modular System Brochure.



Sometimes it can seem like a daunting task to turn your landscape dreams into reality. We understand and we're here to help you every step of the way. Whether you are looking to create a simple front entry or a complete outdoor living installation, no project is too big or too small for Unilock! We've heard the question asked many times, "Where Do I Begin?" The short answer? You begin with Unilock!





### Learn About Unilock Superior Products

Discover revolutionary Unilock technologies that have led to the creation of the world's finest concrete products.



### TRADE UP TO A

### NEW PAVER DRIVEWAY AND YOU COULD RECIEVE UP TO

## \$500 REBATE CASH

\$500 rebate on projects using more than 1,000 sq. ft. of Unilock Elegance or EnduraColor pavers. \$250 rebate on projects using 250-999 sq. ft. of Unilock Elegance or EnduraColor. Rebate Includes: Copthorne\*, Courtstone\*, Richcliff\*, Town Hall\*, Granito\*\*, Promenade\*\* Plank Paver, Eco-Promenade\*, Series\*\*, Senzo\*\*, Tribeca Cobble\*\*, Umbriano\*\*, Artline\*\*, Beacon Hill\*\* Flagstone and Beacon Hill\*\* I Smooth, Il Campo\*\*, Mattoni\*\* and Windermere\*\* Flagstone and Windermere\*\* Smooth.

### RECIEVE UP TO

# \$500 INCASH

#### **REBATE APPLIES TO UNILOCK:**



#### **ENDURACCLOR**

U-Cara° Wall Mackinaw™ Wall Rivercrest™ Wall The specified rebate is for \$0.25 / per sq. ft. up to \$500 on Elegance and Umbriano" products, \$0.15 / per sq. ft. up to \$500 for all Endura Color and U-Cara products, \$0.10 / per sq. ft. up to \$500 on Windermere" Flagstone and Smooth and Pisa" Smooth Wall.


Call 1-800-UNILOCK or visit Unilock.com for more informations and to download the rebate form.

### Exclusive Unilock Technologies

All products are not created equal. Many products look great when they're first installed, but after time the difference shows. For over 48 years, the very best designers and contractors have relied on Unilock to supply cutting edge paver and wall products that enable them to build extraordinary projects that stand the test of time.







### Ultima™

Only Unilock has the technology in North America to manufacture Ultima Concrete resulting in pavers up to four times stronger than poured concrete. With Ultima, the look you purchase is the look that will last.

#### **PRODUCTS WITH ULTIMA:**

COPTHORNE°, COURTSTONE°, RICHCLIFF° AND TOWN HALL°



### **Reala**<sup>™</sup>

Utilizing REALA technology, a multitude of natural stone surfaces, brick and historic cobblestones are cast to create a wide variety of authentic textures with consistent dimensions that are more cost efficient to install.


#### PRODUCTS WITH REALA:

COPTHORNE®, COURTSTONE®, RICHCLIFF®,
TOWN HALL®, RIVERCREST® WALL, LEDGESTONE™
AND MACKINAW™






Learn more about Unilock Technologies at Unilock.com.



### Exclusive Unilock Technologies

Unilock is the only company in North America with memberships in Eurobeton and Stein + Design, two prestigious European concrete product innovation groups. This gives us exclusive access to leading edge product designs and manufacturing processes.



### **ColorFusion**<sup>™</sup>

The look of natural granite is achieved when color and granite particles are randomly dispersed using proprietary ColorFusion technology to achieve a unique mottled surface.

#### PRODUCTS WITH COLORFUSION:

UMBRIANO™ AND U-CARA®









With EasyClean, the occasional spill doesn't have to leave a lasting mark on your new pavement. Unlike costly after-market sealers which merely coat the top, EasyClean goes beyond the surface and becomes integral to the product during manufacturing, making spills and other debris easier to clean before a stain can develop.

#### PRODUCTS WITH EASYCLEAN:

ARCANA™, GRANITO™, MATTONI™, UMBRIANO™ AND SENZO™

### Nothing protects pavers from stains like EasyClean.

- ✓ Pavers are pre-sealed at the factory
- ✓ Enhanced resistance to weathering
- ✓ Reduced dirt absorption
- ✓ Stains from leaves, coffee, ketchup, mustard, wine and BBQ oils are easier to remove

UNILOCK PAVERS	Classic	EnduraColor	Elegance	Classic Coat	EasyClean	Reala	Ultima	ColorFusion	Permeable	Vehicular
Arcana™		•			•					
Artline™		•								•
Beacon Hill™ Flagstone 80mm		•								•
Beacon Hill Flagstone 60mm		•								
Beacon Hill Smooth 60mm		•								
Beacon Hill Smooth 80mm		•								•
Beacon Hill Smooth Slab		•								
Bristol Valley®		•								
Brussels Block®	•									•
Copthorne*		•	•			•	•			•
Courtstone®		•	•			•	•			•
Double Holland™	•									•
Eco-Priora <sup>™</sup>	•								•	•
Eco-Promenade*		•							•	•
Granito™ HEX		•			•					•
Granito™ Random Bundle		•			•					
Hollandstone™	•									•
II Campo <sup>®</sup>		•								•
Mattoni™		•			•					•
Metro Slab™	•			•						
Promenade™Plank		•								•
Revela <sup>™</sup> Random Bundle		•								•
Revela Slab		•								
Richcliff*		•	•			•	•			•
Senzo™		•			•					•
Series 80mm		•								•
Series 70mm		•								•
Treo® Smooth	•								•	•
Town Hall*		•	•			•	•		•	•
Tribeca Cobble™		•							•	•
Umbriano <sup>™</sup> 60mm		•			•			•		
Umbriano 70mm		•			•			•		
Umbriano 80mm		•			•			•		•
Umbriano 100mm		•			•			•		
Windermere® Flagstone	•									•
Windermere® Smooth	•									•

UNILOCK WALLS	Classic	EnduraColor	StoneMark	Reala	ColorFusion	Two-Sided	Garden	Engineered
Brussels Dimensional Stone®	•					•	•	
Lineo™ Dimensional Stone	•					•	•	
Mackinaw™			•	•		•	•	
Pisa2 <sup>®</sup>	•						•	•
Pisa Smooth™	•					•	•	•
Rivercrest <sup>®</sup> Wall			•	•		•	•	
SienaStone™	•							•
SienaStone Smooth	•					•		•
U-Cara <sup>®</sup>		•			•	•	•	•

STEPS	Classic	StoneMark	Reala	Natural
Ledgestone™		•	•	
SienaStone	•			
SienaStone Smooth	•			
Canadian Granite				•
Natural Stone Sandstone				•
Natural Stone Limestone				•

### **COPING PAIRING OPTIONS**

UNILOCK COPINGS	Ledgestone	<b>Universal Coping</b>	Natural Stone	Brussels Fullnose	Pisa	Umbriano Coping
Brussels Dimensional Stone	•	•	•	•		•
Lineo Dimensional Stone	•	•	•			•
Mackinaw			•			
Pisa2		•	•		•	
Pisa Smooth	•	•	•	•	•	•
Rivercrest Wall	•		•		•	
U-Cara	•	•	•			•

STEP 2 | ABOUT THE PROCESS

# STEP

### Learn About The Process

Now that you've been inspired by our many different products and ideas, it's time to get down to the nitty gritty. We want you to have all of the information you need to make your project a huge success.



**3D Rendering** Created with Uvision® 3D Design Software

The construction process on the following pages will guide you through the various steps of a landscape project. As always – the helpful people at Unilock are always here to answer your questions and provide solutions.

# Construction Process

#### **STEP 1 | EXCAVATION**

The first step in any project is excavation of grass and topsoil. The depth will depend on two factors:

- 1. Soil Type Clay soil requires deeper excavation; sandy soil requires less.
- 2. Use Heavy loads like driveways and retaining walls require deeper excavation; lighter loads like patios and walkways require less.

Depth of excavation can be reduced by adding DriveGrid™ once the soil has been removed.

#### **STEP 2 | GRAVEL BASE**

The excavated area will be filled with a gravel base. This gravel base needs to be:

- > **Strong enough** to handle the load of whatever is placed on the surface.
- > Free draining so that water drains out of the base into the subsoil. Retaining walls may require a perforated drain pipe in the gravel base to direct water away from the base of the wall.
- > **Extended** at least six inches beyond the edges of the finished paver surface.
- > **Compacted** in several layers, using the proper equipment.



#### **STEP 3** | **BEDDING LAYER**

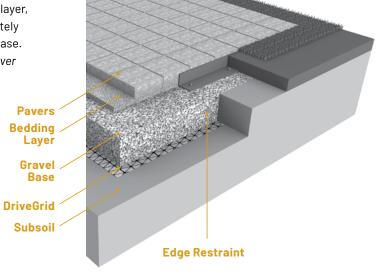
A 1" (25mm) layer of sand or tiny stone chips is spread out and smoothed on top of the solid gravel base.

This layer allows paver or wall units to be leveled or sloped for smoothness and drainage.

Some contractors may recommend a poured concrete surface instead of a typical bedding layer, which is fine as long as the concrete is accurately poured and sits on a stable and well-drained base.

Note: Once concrete is poured, the height of paver or wall units can no longer be adjusted.

### **PAVER CONSTRUCTION**






Call us at 1-800-UNILOCK or register online at Unilock.com and we'll match you with a Unilock Authorized Contractor in your area.



#### **WALL CONSTRUCTION**



#### STEP 6 | SEALING

Unilock pavers will be durable with, or without, a sealer. Some homeowners choose to apply a sealer to enhance the color of the pavers, while others choose to appreciate the color of the pavers as they are. Some Unilock pavers are sold factory sealed. If you choose to seal, you should plan to re-seal every 3-5 years.

#### **Factory Sealed Products**

Elegance® Pavers and Unilock pavers manufactured with EasyClean™, have been pre-sealed in the factory and do not require sealing after installation. To clean and brighten the surface at any time, a gentle power washing of the surface is recommended. If you still wish to re-seal the surface, you must wait a minimum of 3 years before applying sealer. Only use solvent based sealers.

REMEMBER: A quality project relies on a quality foundation. We recommend hiring a professional contractor.

#### **STEP 4 | RESTRAINT SYSTEM**

For pavers, an edge restraint will be secured with long metal spikes or a concrete edge will be installed to prevent perimeter pavers from drifting out. For walls, glue may be used to secure rows of blocks. Larger retaining walls may require geogrid every few layers to secure the wall into the soil that is being retained.

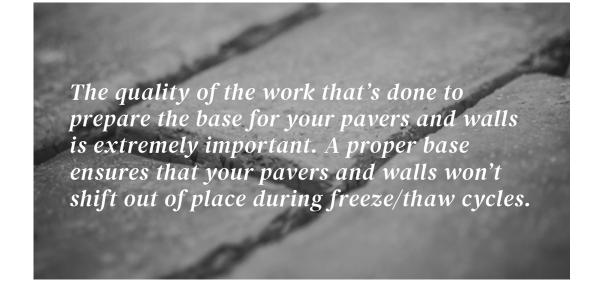
#### **STEP 5 | JOINT MATERIAL**

The color you choose for joint material impacts the overall aesthetic. It also plays an important role between pavers by keeping out weeds and other debris. Your contractor can help you decide which joint material is right for your project.

There are two types of joint material to choose from:

**Basic Jointing Sand –** Years ago, this was the only joint material available. As it wears away, issues with weeds could arise. If you choose a basic sand, we recommend that you use a joint stabilizing sealer and be prepared to replenish the sand when needed.

**Polymeric Sand –** This special sand stays in place longer because it is combined with a binding agent. However, it's not right for every project and needs to be installed with care to prevent hazing.





**BLACK SAND** 




**TAN SAND** 



**GREY SAND** 

STEP

# Find a Contractor



Choosing the right contractor for your project is the most important decision of all because even the best materials can be spoiled by poor installation and workmanship. Be sure to ask the right questions and keep in mind that the cheapest quote is rarely the best option.

Our Referral Program will match you with a highly competent contractor who meets the rigid standards we impose to ensure the best quality work and results. Simply contact us online, by phone or at one of our locations and we'll help you find a contractor guaranteed to do the job right.





### 8 Tips for Choosing A Contractor



### 1 WORKMANSHIF



- > Ask to see projects the contractor completed more than two years ago so you can see how their work holds up over time.
- > Are the pavers laid in a way that minimizes awkward cuts?
- > Are the curves of the project cut in a way that minimizes large gaps?
- > Have edge restraints been used and still in place?
- > How long does the contractor guarantee the work?
- > How many warranty claims has the company had in the past two years?

### 2 SUB-CONTRACTING



Some contractors will hire other companies to perform parts of the work, like lighting and irrigation. Be sure to ask the contractor about these sub-contractors and how they will be managed.

### 3 RELEVANT EXPERIENCE



- > How long has the contractor been installing pavers and walls?
- > Has the contractor installed projects in the past with the features you're considering (eg. a raised patio, retaining wall or water feature)?

### BASE PREPARATION



- > What are the contractor's base preparation methods?
- > What materials are used and why?
- Is there a standard procedure for base preparation or will the contractor assess your site's unique needs?

### 5 TIMING



- Ask the contractor how far in advance they are booking projects and how long your project might take.
- > What are the contractor's payment terms?
- > Is an upfront deposit required to secure the timing of the project?

### 6 DOCUMENTATION



- > Does the contractor have the proper licensing for their work?
- > Does the contractor have liability insurance and are employees covered by Workers Compensation?
- > Will there be permits required for the job and if so, who is responsible to secure them?

### COMPATIBILITY



- Do you like this contractor? Can you easily communicate and understand each other? Is this someone you can trust?
- > Ask if the person you're meeting will be on site throughout the project or if someone else in the company will be your day-to-day contact person.
- > Contacting references can help you understand how the contractor operates throughout a project.

### 8 DESIGN



- Does the contractor offer a design service? Is there a cost for this?
- > Is the design hand drawn or rendered in 3D?
- > Are the contractor's designs something you would like for your project?



### Protect Your Investment



Learn how to take care of your Unilock products to ensure that they stay beautiful and functional for years to come.

### **Weeds Can Be Prevented**

When a proper base is installed, there is no soil directly beneath your pavers for weeds to grow. However, if the joints are not kept full with jointing material, it is possible for dirt and weed seeds to blow in from the surrounding area and germinate in the joints.

**In the past** - a basic sand was the only jointing material available. Unless it was replenished regularly, rain would erode the sand, leaving joints vulnerable to weeds.

**Today** - new varieties of sand stabilizing compounds and polymeric jointing material are available which relieves homeowners from this maintenance burden. See page 161 for more information on jointing material choices.



# **Spring Maintenance**

Although most Unilock® products are designed to be low maintenance, there are a number of preventative maintenance steps that can be performed each spring to ensure that your project keeps its pristine appearance throughout patio season.

Check for "creep" - this is where the stones push out (due to winter stress, traffic or failure of the edge restraint), dips, deformations or stains. Should you discover any of these problems, they are all fixable.

Visit Unilock.com or speak to our friendly Unilock staff to find solutions.



# Fall Maintenance

The most important thing to do in the fall is to keep leaves and other debris off your stones. Remove any plant pots, furniture, urns and BBQs that can leach rust onto your surfaces.



### Winter Maintenance

While Unilock products are de-icing salt resistant, using calcium-based products or rock salt (sodium chloride) to melt ice is highly recommended. Use a plastic shovel and plastic blade protectors on snow plows or blowers to protect the surface.

NOTE: Avoid magnesium-based de-icing products as they are very aggressive and may cause damage to the concrete surface.



Search more FAQ's at Unilock.com.




**Navy Pier. Chicago, IL.**Designer: James Corner Field Operations

### Prestigious Public Spaces

PROS WHO KNOW, CHOOSE UNILOCK

Many of the same
Unilock products
available to homeowners
in this catalog have been
trusted by professionals
to perform in large scale
commercial projects.

For years, Architects, Engineers, Installation Contractors and Designers across North America have turned to Unilock for leading edge designs and products that are proven to withstand the demands of heavy use.



Did You Know?

Unilock leads the industry with proprietary technologies.




Rogers Center, Toronto, ON.
Designer: IBI Group

Choose the brand the pros choose.
There's nothing better than Unilock when it comes to withstanding the test of time.



**Little Caesars Arena, Detroit, Ml.** Designer: SmithGroup.



**Indianapolis Motor Speedway, Indianapolis, IN.**Designer: Browning Day Mullins Dierdorf.

### Our Quality Commitment

Unilock was the first concrete paver manufacturer in North America to offer a Lifetime Guarantee, and since then we have continued to stand behind it to ensure customers are completely satisfied with our products. With almost 2 billion stones in the ground, that's quite the commitment!

Our products are better and stronger than other brands. In fact, our internal standards of manufacturing in the USA and Canada far exceed industry standards set by ASTM (American Society for Testing and Materials) and CSA (Canadian Standards Association) and other European organizations.



#### LIFETIME GUARANTEE - RESIDENTIAL

Our Transferable Lifetime Guarantee warranties the structural integrity of Unilock concrete paving stones and retaining wall units when used in residential applications. It covers any structural failure or deterioration of the concrete unit resulting from normal use or from the reasonable application of sodium chloride (common rock salt used for deicing). StoneMark™ products have the same warranties as Unilock paving stones and retaining walls, but cannot be warrantied against damage resulting from de-icing products.

Any materials installed and maintained to our guidelines, and subject to normal wear, that prove defective, will be replaced without cost. Proof of purchase is required. Customers are encouraged to submit receipts to us as soon as their project is complete, using the Unilock Warranty Registration Form on our website (Unilock.com).

Purchasers need to ensure that the product they purchase is appropriate for their intended application; for example, only certain thicknesses of products are appropriate for driveways. Color matching of the replacement product and/or lost time cannot be guaranteed and labor costs related to installing replacement product is not included. Unilock reserves the right to seek a professional diagnosis and opinion to determine the exact cause of the product failure. If the failure falls within our warranty parameters, Unilock will replace the defective product.

EXCLUSIONS – Unfortunately, some things are beyond the control of Unilock, and are therefore not covered by this warranty. These include: naturally occurring efflorescence, hazing from polymeric jointing sand, scratching and chipping resulting from snow removal or construction equipment,

damage caused by natural or un-natural disasters, or negligence by anyone other than Unilock. The Unilock warranty also does not cover deterioration or damage as a result of poor design or poor installation practices that are contrary to specifications as laid out by ICPI (Interlocking Concrete Pavement Institute) and the NCMA (National Concrete Masonry Association). For more information please visit www.icpi.org and www.ncma.org. Additionally, please refer to the Maintenance, Color and Installation Advisories.

#### MAINTENANCE ADVISORY

#### 1. Cleaning and Sealing

As with anything that is outdoors, Unilock products are subject to harsh weather, dust, acid rain, leaf stains, water stains and general wear from foot or vehicular traffic. Therefore, periodic cleaning using environmentally safe detergents designed for cleaning concrete is recommended to maintain a bright, fresh appearance.

To make subsequent cleaning easier and more effective, a concrete sealer can be applied to new or cleaned products to help prevent the penetration of substances that can cause stains.

There are many types of concrete cleaners and sealers on the market. Always read the instructions carefully before using the product to make sure that it will function as expected. Testing first, in a small unobtrusive area, is always a good idea to ensure the results are acceptable. Consult your local hardscape dealer to find the products best suited for your paver or wall installation.

Visit Unilock.com to register for your Transferable Lifetime Guarantee.

#### 2. Winter Maintenance

Snow removal by way of metal blades on plows or shovels will scratch and chip the surface of pavers, causing permanent damage. To mitigate this risk, metal snow clearing blades must always have a polyurethane or rubber cutting edge attached when plowing pavers.

De-icing Salts - The use of de-icing products on paver surfaces is important for safety and to help mitigate snow accumulation. Most de-icing products will have some effect on concrete, even if the product label indicates that it is safe on concrete. If you must use a de-icing product, we recommend that you use Sodium Chloride (ordinary rock salt) or Calcium Chloride (for colder climates). Always apply sparingly. The use of de-icing products on StoneMark, wet-cast pavers, slabs or coping may damage the product and therefore is not recommended. Whenever possible use a coarse sand as an anti-slip measure instead of de-icing chemicals.

#### **COLOR ADVISORY**

#### 1. Selection

Due to the inherently variable nature of printed materials and digital monitors, Unilock cannot guarantee that products will match the color of printed or online images. Therefore, when making final product selections, decisions should be made based on actual stones which are readily available from Unilock, Authorized Contractors or Authorized Dealers. Most Unilock products are not comprised of a single color, but rather contain blended colors for a more natural appearance. This means that there will be significant color variance from stone to stone, so purchasers should view multiple units together to get a more accurate impression of the overall color.

Note: Unilock Natural Stone variations are outside

the control of Unilock. Purchasers of natural stone must be willing to accept this inherent variability.

#### 2. Pre-installation checking

Always check the label to ensure that the Unilock product delivered to your project is the product and color ordered. If there is a discrepancy, or if the product inside the packaging doesn't appear to be correct, contact your hardscape dealer before installing any pavers or wall units. If the product is installed, it indicates your acceptance of the products as delivered.

#### 3. Blending

If the project requires more than one bundle of product it's always a good idea to draw product from several bundles when installing, as this ensures that any variation between bundles will be seamlessly integrated in the project. When bundles are from different production runs, random selection from multiple bundles is even more important.

#### 4. Efflorescence

Efflorescence is a naturally occurring process that may appear as a white or light grey powder on the surface of concrete, clay or natural stone. It is temporary, and will disappear over time. However, if it is bothersome, an efflorescence cleaner can be used to remove it. There is no way to predict or prevent efflorescence. Because it does not compromise the structural integrity of the product, it is not covered by Unilock product warranties.

#### **INSTALLATION ADVISORY**

#### 1. Construction Residue

While a certain amount of dirt on pavers and walls is inevitable during the construction phase, installers are strongly encouraged to clean as they go as construction residue can embed in the surface and become difficult to remove. The slurry produced during wet-saw cutting is particularly stubborn to clean if allowed to dry on the surface of pavers. Unilock warranties do not cover stains caused by a failure to remove construction residue.

#### 2. Polymeric Haze

Surface hazing caused by polymeric jointing sand is not the responsibility of Unilock. Polymeric jointing sand should only be installed by an experienced and knowledgeable contractor. Any sand that is left on the surface prior to activation will result in a haze that is very difficult and time-consuming to remove. Only the highest quality, brand name polymeric sand that is guaranteed by the manufacturer should be used.

#### 3. Compaction Damage

Both smooth and textured paver surfaces can be scratched by compaction equipment used to 'flatten' a new paver installation. Therefore, metal plate compactors must be fitted with a polyethylene mat to protect the paver surface from becoming scratched, or a superior option is to use a rubber-roller compactor instead. Damage to product surfaces caused by failure to follow these instructions is not covered by Unilock product warranties.

#### FIRE PIT WARNING

Wood-burning fire pits must be lined with a proper metal insert or refractory (fire-rated) brick to protect the concrete components from extreme exposure to heat. Extreme heat on a concrete surface may affect the structural integrity of the concrete and can be dangerous. The floor of the fire pit should always be constructed using refractory brick or a sand bed. For your safety, always use a spark screen over the fire.



### Index



#### **PAVERS**

Artline™	6416, 31
Beacon Hill™ Flagstone 60mm.	5612, 24
Beacon Hill Flagstone 80mm	59
Beacon Hill Smooth 60mm	6115, 16, 41
Beacon Hill Smooth 80mm	63
Bristol Valley®	6513, 20
Brussels Block®	5237
Copthorne®	9929, 30, 34, 37, 38
Courtstone®	9128, 31
Double Holland <sup>™</sup>	53
Eco-Priora <sup>™</sup>	
Eco-Promenade®	54
Granito™	71
Hollandstone™	53
II Campo <sup>®</sup>	68
Mattoni™	67
Promenade <sup>™</sup> Plank Paver	73
	75
Richcliff®	8734, 36, 39, 46
Senzo™	76
Series <sup>™</sup>	6931
Treo® Smooth	
	9526, 28, 32, 37, 142
Tribeca Cobble <sup>™</sup>	
Umbriano™ 60mm	
Umbriano 70 <sub>mm</sub>	
Umbriano 80 <sub>mm</sub>	
Umbriano 100 <sub>mm</sub>	
Windermere <sup>™</sup> Flagstone	49
Windermere Smooth	51

#### On the cover:

Pavers: Copthorne\* (Basalt) walkway with Bristol Valley\* (Sierra Fusion) inlay and Brussels Block\* (Sandstone) accents

Seat Wall, Pillars, Grill Island and Fire Feature: Rivercrest(Buff) with Ledgestone™ (Buff) coping and pillar caps



#### **SLABS**

Arcana" Slab	107
Beacon Hill Smooth Slab	10622
Metro Slab	104
Natural Stone Slabs	112-11541
Porcelain Tile Slabs	111
Promenade Plank	105
Revela Slab	110
Umbriano Slab	10910, 18, 23



### RETAINING WALLS AND VERTICALS

Brussels Dimensional Stone® Lineo™ Dimensional Stone	
Mackinaw <sup>™</sup>	125
Pisa2°	129
Pisa Smooth <sup>™</sup>	131
Rivercrest® Wall	12310, 14, 17-19, 25
SienaStone™	134
SienaStone Smooth	133
StackStone™	135
U-Cara®	11915, 16, 23, 118, 136, 142



#### STEPS, TREADS & COPING

OTEL O, TREADOR OF	
Brussels Fullnose <sup>™</sup>	5220
Granite Steps	139
Granite Coping	141
Ledgestone <sup>™</sup> Coping	14010, 14, 17
Ledgestone Steps	138
Natural Stone Coping	141
Natural Stone Steps	13932
SienaStone™Steps	138
SienaStone Smooth Steps	138
Pisa2° Coping	140
Universal Coping	14016
Umbriano Coping	140



#### **TOPICS OF INTEREST**

Borders and Banding	144
Classic	44
ColorFusion™	15679-85, 119
Construction Process	160
Coping	140-141
Coping Pairings	158
EnduraColor™	44
Elegance <sup>™</sup>	44
EasyClean™	15667, 71, 76, 79-85, 107
Firepits	14610, 14, 16, 18-19, 41
Fireplaces	146
Joint Material	161
Maintenance	164
Outdoor Idea Center	6
Outdoor Kitchens	14814-15, 25, 39, 41
Permeable Pavers	4554, 55, 81, 95
Pillars	15010, 13-15, 16-19
Reala <sup>™</sup>	155 87, 91, 95, 99, 123, 138, 140
Retaining Walls	116-13515-16, 20
Sealing	161
Steps	138-139
Step Pairings	158
StoneMark	45125, 127, 138, 140
U-Cara Modular System	149
U-Cara Wall Mount System	151
Ultima <sup>™</sup>	15587, 91, 95, 99
Water Features	15010, 15, 23

Unilock Ltd. and Hengestone Holdings, Inc. are the owners or authorized users of all trademarks used in this publication unless otherwise specified. Senzo™ and Umbriano™ are trademarks of Metten Stein + Design GmbH & Co KG used under license by Unilock®. Measurements throughout this portfolio are nominal. Not all products shown are available at all Unilock locations. Log on to Unilock.com for availability. Colors shown in this catalog should be used only as a guide. Colors should always be chosen from actual samples. Contact your local Unilock representative for color availability in your area.

©2021 Hengestone Holdings, Inc.



### See

An expansive display of Unilock products in a life-size outdoor setting.

### + Talk

To our knowledgeable staff and we'll help you create a plan to achieve the outdoor space you're dreaming about.

### + Take

**FREE samples** of Unilock paver and wall products home with you.



See

See virtual tour at

### Unilock.com

Please feel free to walk around and browse our Outdoor Idea Center at any time. Call 1-800-UNILOCK or visit Unilock.com for more details and staff hours.



BOSTON

(508) 278-4536

**CHICAGO** (630)892-9191

**MILWAUKEE** (262)742-3890

KANSAS

(913) 417-7985

MICHIGAN (248) 437-7037

**NEW YORK** (845)278-6700

MID-ATLANTIC

(202)798-2060

ONTARIO

(416)646-9000

**CINCINNATI/KY/TN** (513) 202-0219

OHIO/WESTERN PA/WNY&CNY

(330)927-4000